

Quarterly
Newsletter
Cincinnati
Bridge Association UNIT 124

VOL XLVII

No. 3

July 2022

2860 Cooper Road, Cincinnati, Ohio 45241 (513) 563 2218

FROM THE PRESIDENT'S DESK



Thank You! to all our members who have stepped forward to support in-person bridge in the greater Cincinnati Area.

Thank You! to AJ Stephani for leadership and remarkable crisis management guiding the Flying Pig Regional to a successful conclusion. Kudos to all volunteers and players who gave their time, effort and treasure to the Cincinnati Flying Pig Regional. Heroic effort overcame the 2-day blackout.

Thank You! to **Pam Campbell**, peerless Club Owner and Board Member. Pam has done more for bridge in the Cincinnati area these past few years than anyone might imagine. She will be leaving us for a snow-bird experience starting September. We will miss her tremendously. We wish her well in this new, next big step for her and husband Bob. You have a home with the CBC, Pam!

CBC Needs New Game Directors - With

Pam planning to step away we need people interested in running club games at the CBC to step forward. Please see the announcement regarding the Club Director Class starting in later August later in this issue. Open to all ACBL members in good standing. Contact John Altman with interest and questions. Altmanj.87@gmail.com

Bert Luken was appointed by the Board of Directors to fill the remaining term vacated by Robert Lail. **Gary Herrington** was appointed to fill the remaining term for Bert Luken. Congratulations to both and thanks for your service.

Pending draft minutes from the July 7 Board Meeting, I report that the Board has agreed to a path forward for a CBC Player Card. Implementation details are being developed. The general idea is that players will purchase a card for a fee, and receive a \$1 reduction in table fees at

| <u>Features</u> | <u>Pg</u> | <u>Author</u> |
|------------------------------------|-----------|-----------------|
| From the President's Desk | 1 | Steve Moese |
| One Step Forward | 2 | Steve Moese, Ed |
| Unit 124 News | 2 | |
| Club Directors Class | 2 | John Altman Jr |
| North American Pairs | 3 | |
| Rank Promotions | 4 | |
| Supervised Play Schedule | 5 | Mike Purcell |
| Club ♣ Corner | 5 | |
| A Guy Collapsed at Bridge | 7 | Dean Congbalay |
| Flying Pig Regional | 7 | AJ Stephani |
| Bidding Quiz - Problems | 8 | Mike Burns |
| Tables, Clubs, Players, Members | 9 | Steve Moese |
| Bridge Whiz – Fall 2022 Enroll Now | 10 | |
| What Are the Odds? | 11 | Steve Moese |
| Answers to Bidding Quiz | 16 | Mike Burns |
| Flying Pig Game Results | 18 | |
| Save The Dates | 28 | |
| Flying Pig Survey | 29 | |
| Bridge Whiz Flyer Oct 2022 | 30 | |
| Flying Buckeye Flyer | 31 | |
| Evansville Split Regional Flyer | 32 | |
| Spooktacular Flyer | 33 | |
| Lou/Lex Regional Flyer | 34 | |

the CBC. We hope this approach will incentivize in-person play while allowing the Unit to raise money toward the expense of leasing the CBC space.

Much of what we share comes from volunteers like you. Thank you for your efforts on behalf of all our members. For those of you who haven't volunteered yet, take time to share your skills with our members. Reach out to any member of the Board of Directors. We will find something that needs doing.

I look forward to seeing all of you at the tables in the coming weeks. Play lots of bridge!



Steve Moese

President, Unit 124 Board of Directors

ONE STEP FORWARD

This **ALERT** reflects our community and our game. We see a waning of contributions by long time authors. We do depend on our members for content. One of the difficult results from the Covid-19 pandemic has been the loss of volunteers. This shows up in many ways - harder to find people to contribute to the ALERT, harder to find people to contribute to hospitality at Unit events, harder to retain skilled people to support our tournaments - the list is lengthy. While we all look forward to the days when Covid is truly behind us, there is no escaping that much has changed. We need new people to step up and ask what they can do to help. We need experienced volunteers to mentor our newcomers to share their expertise forward. We need all of us to find the energy to put back into this wonderful game of ours what we have enjoyed in our lifetimes.

Thanks go out to Dean Congbalay who has provided amazing insight to the social and introspective benefits of bridge in his many ALERT articles. This month's article is no different – I recommend it! John Altman Jr discussed the need for new directors. AJ Stephani provides a brief overview of the Cincinnati Flying Pig Regional. John Altman offers the Club Director Training Course – If you have any interest at all, please plan to attend. Mike Burns contributes the recent edition of the local version of the Bridge Quiz. Check your choices against local experts.

You will find more information about the ACBL and the current issues faced about in-person bridge and membership. Bridge players who are successful have a sound understanding of probability. You'll find a refresher (without the complicated equations) for your entertainment.

I note here that the Unit Mentor Program is underway. Only 7 pairs had signed up at this writing. If you are still interested in having or being a Mentor, please go to http://www.cincybridge.com/CBAMentoringProgram.html and sign up now.

Wishing You Good Bridge and Good Luck,



Steve Moese Editor, The **ALERT** moesefamily@aol.com





UNIT 124 NEWS

WE NEED DIRECTORS - Free director class at the Cincinnati Bridge Center



by John Altman Jr.

As you may already know, the Cincinnati Bridge Center is in need of a fresh crop of new directors and club managers. The Cincinnati bridge community is soon going to be losing one of our most important assets and ambassadors to the game, Pam Campbell. Despite all of our

best efforts, we could not prevent her from answering the siren's call to Florida. If you don't already know, Pam has almost single-handedly been the driving force behind Cincinnati's post-pandemic return to face-to-face bridge. At her peak, Pam had been running almost 80% of the club games at the Cincinnati Bridge Center. This includes at least one game per day every Wednesday, Thursday, Friday, and Saturday. While no one will be able to completely fill Pam's shoes, we are in dire need of the next generation of directors, sanction holders, and club managers to help maintain and grow face-to-face bridge in Cincinnati.

Now I am intimately familiar with the fact that trying to run a club game can seem intimidating or stressful. Back when I first became a director at the ripe age of 15, I was pretty much immediately thrown into the fire directing the old Tuesday night open game which was full of the club's best players. While I was absolutely terrified at the time, I learned that it really wasn't as intimidating or confusing as I initially thought and as proof of that I am still here directing games 12 years later. Even now, with my experience as a director I still make mistakes. My Monday night crowd can certainly attest to this as there was even one night that I had to break out the old paper scoring slips because I somehow managed to mess up the movement so bad in ACBLScore. While it certainly took me a little more effort to manually enter scores, everybody still had a good time, especially those who got to reminisce of time before we had to feverishly press the accept button on the BridgeMate fifteen time before it submits the score. The moral of this story is that short of you unplugging the computer, taking it outside and running it over with your car, there is always a way to fix any issue or mistake that comes up and provide a good game of bridge to the community.

In order to help train this next generation of directors at the Cincinnati Bridge Center, I will be offering a FREE director class at the end of August. There will be a total of four sessions split over two Saturdays. The purpose of this class will not be to overload people with enough information to become tournament directors. Rather this class is designed to equip new directors with the base knowledge and tools to be able successfully run a club game. The first half of the class will be devoted to teaching you the rules of the game with a focus on those rules that actually come up frequently in club games. The second half of the class will focus on how to actually run a club game at the Cincinnati Bridge Center. We will talk about making boards, setting up the game, and most importantly how to unravel and demystify the horror show that is ACBLScore. By the time the class is over, you will have all the tools necessary to be able to run your very own club game at the Cincinnati Bridge Center.

In addition to the class, I will be making my Monday night bridge game open to any new directors who want to give their new skills a test drive. New directors who are interested will be welcome to direct a Monday night game or two with me so that you can build the confidence to run your own games while having someone close by to work with and ask questions.

As a final word, I want to make it clear that there are no real experience requirements to become a director. If you have a basic understanding of the game of duplicate bridge and can operate a mouse and keyboard, you have the requisite skills to run your very own game.

If you would like to attend this class, please email me at altmanj.87@gmail.com. I am looking forward to having some familiar faces on the other side of the director's desk in the near future.

SCHEDULE:

AUGUST 20

9:00A-Noon – Introduction to the rules of duplicate bridge Noon-1:00P – Lunch Break

1:00P – 4:00P – The mechanics of ruling and the top 5 most common club game rulings

AUGUST 27

9:00 A - Noon - How to actually run a club game

Noon – 1:00 P – Lunch Break

1:00 P - 4:00 P - ACBLScore Masterclass

Contact John Altman to register for this class. altmanj.87@gmail.com

CBA Mentor Program

Games are underway at both Northern Kentucky Bridge Club and the Cincinnati Bridge Center. Check the Northern Kentucky Website for their scheduled games.

CBC Schedule:

Monday, August 1, 7:00 pm

Monday, August 8, 7:00 pm

Monday, August 15, 7:00 pm

Monday, August 22, 7:00 pm

Monday, August 29, 7:00 pm

Monday, September 5, 7:00 pm

Monday, September 12, 7:00 pm

Monday, September 19, 7:00 pm

Monday, September 26, 7:00 pm

Questions?

Northern Kentucky BC

Mary Ann Jacobs

 $\underline{bartonjacobs@gmail.com}$

859-384-8042

859-608-6855

Cincinnati Bridge Center John Williams

williajp@miamioh.edu

NORTH AMERICAN PAIRS



Those of you who have participated in this largest grass roots pair tournament know the excitement. I want to call out the benefits for our newer players who might not be aware or who might even feel intimidated about the prospect of playing in a District

Final let alone traveling to an NABC tournament to participate in an NABC Final.

Details for this year's competition can be found on the D11 website at:

http://www.district11bridge.com/District 11 NAP FAQ.html

Cost:

Every club runs NAP Qualifying games twice a month during June, July, and August. These games cost \$1 extra per person, and those funds go to subsidize stipends and grass roots budgets for Units to support the NAP and GNT.

How it Works:

You must finish above 50% or in the top half of your stratification (assuming the stratifications match NAP criteria). Players qualify as individuals and play according

to the MP holding they have as of May 6, 2022. Masterpoint won aafter that date do not count toward your stratification.

Benefits

NAPQ Games – earn 3x masterpoints ½ black and ½ red. Qualify as many times as you like with as many partners as you want.

Once qualified plan to play in the D11 Finals – Sat Oct 15 for Flight B (<2500 MPs) and Sunday For Flight C (<500 MPs/NLM) and Flight A (Open).

The finals pay GOLD and RED Points at Regional Rating. That's right – Losts of GOLD Points available.

Play the **D11** finals at the Cincinnati Bridge Center – that makes this a home tournament for all Unit 124 members.

If you finish in the top 4 places at the D11 Finals you qualify for the NABC finals in New Orleans LA in March 2023. You also receive a **stipend**:

| Place/Flight | Subsidy |
|-------------------------|---------------------------------------|
| 1st Place, A/B/C | \$700 per individual from the ACBL |
| 2nd Place, A/B/C | \$300 per individual from the ACBL |
| 3rd Place, A/B/C | \$200 per individual from District 11 |
| 4th Place, B/C | \$150 per individual from District 11 |

Proof of participation required for D11 subsidies. ACBL subsidy paid on site with participation.

ATTENTION NON LIFE MASTERS

Please give serious consideration to qualifying for the NAP District Finals. You will have the chance to earn red and gold points at the CBC and perhaps have a chance at earning a travel stipend to attend the NABC in New Orleans. You are under no obligation to attend New Orleans. However, who wouldn't jump at the chance? For the History of the NAPsee go to:

https://en.wikipedia.org/wiki/North American Pairs

NAME TAGS

Contact Joanne Earls - 772-4395; jolman@fuse.net

Your Name Here
Cincinnati Bridge



First nametag FREE to new members! Else \$4 each.

PARTNERSHIPS!

If you're looking for a partner for a single game, call the director of the game - s/he knows others who are available for that game. Find directors' names on the Bridge Club's websites. You can meet prospective partners at lessons or during supervised play.

RANK PROMOTIONS

| 2022 | May | June | July |
|-----------------|-----------------|------------------|------------------|
| Junior | Michael | Huan-Chia | |
| Master | Wheeler | Chang | |
| Club | Linda | | |
| Master | Costura | | |
| | Craig Himes | | |
| Sectional | | | Marilyn |
| Master | | | Greenbaum |
| | | | Jim Steinke |
| | | | Bruce Tepper |
| Regional | | | Mary Jacobs |
| Master | | | |
| NABC | | | Stephen |
| Master | | | Baldwin |
| | | | James Eger |
| | | | Tony Liming |
| Adv | | | Sandra |
| NABC | | | Fielman |
| Master | | | Anne Rinaldi |
| Life | | | Adrianne |
| Master | | | Freiberg |
| | | | Kwan Cha |
| | | | Hurley |
| | | | Betty |
| Durant | Lealista League | | Murdock |
| Bronze | Judith Lucas | | Adrianne |
| LM Silver LM | | Dortos | Freiberg |
| Silver Livi | | Barton Jacobs | |
| Duby I M | Michiko | Jacobs | |
| Ruby LM | Matsume | | |
| Gold LM | | | John Williams |
| Sapphire | | Arun Goyal | VVIIIIIIIII |
| LM | | , air Goyai | |

Congratulations to all our members who achieved new ranks this past quarter. You can check your recorded Masterpoints and rank through MyACBL at www.acbl.org. Once on the website click on MyACBL. (If you haven't registered, it will help you create your password). The ACBL will create a current status report for you!

Ranks Promotions Masterpoints

Supervised Play

Supervised play is a fun, informal opportunity for I/N players to play with peers and hone skills at the same time. Experienced coaches advise every table and answer your questions as they occur. Hand records reinforce learning. While these games do not award ACBL Masterpoints, they reward I/N players with improved skill, new friends, and a deeper appreciation of the fun that bridge offers. Don't forget the free seminar 1/2 hour before supervised play begins!

Aug 6

9:30 Seminar Speaker: John Williams

Sign In Sheet: Lorna Davis

Regular Volunteers: Jane Duncan, Mike Purcell

Aug 13: Dayton Sectional & Louisville I/N Sectional

9:30 Seminar Speaker: Bob Fisk Sign In Sheet: Lorna Davis Regular Volunteers: Mike Purcell

Aug 20

9:30 Seminar Speaker: Bob Fisk Sign In Sheet: Mike Purcell Regular Volunteers:

Aug 27

9:30 Seminar Speaker: John Williams

Sign In Sheet: Terry Brausch

Regular Volunteers: Jane Duncan, Bob Fisk

Sep 3: Labor Day (Atlanta and Pittsburg Regionals)

9:30 Seminar Speaker: John Williams

Sign In Sheet: Lorna Davis Regular Volunteers: Mike Purcell

Sep 10: Fairborn (Dayton) Regional 9:30 Seminar Speaker: Bob Fisk Sign In Sheet: Lorna Davis

Regular Volunteers: Terry Brausch, Jane Duncan

Sep 17: Lexington Sectional 9:30 Seminar Speaker: Bob Fisk Sign In Sheet: Lorna Davis

Regular Volunteers: John Williams, Mike Purcell

Sep 24: Louisville Sectional

9:30 Seminar Speaker: John Williams

Sign In Sheet: Lorna Davis

Regular Volunteers: Bob Fisk, Jane Duncan

Oct 1

9:30 Seminar Speaker: John Williams

Sign In Sheet: Lorna Davis

Regular Volunteers: Terry Brausch, Bob Fisk



NORTHERN KENTUCKY BRIDGE CLUB



Website: https://www.bridgewebs.com/nkbc/ Currently offers games Tuesday and Friday Mornings, and Wednesday Evening. Check their website for details.

ANDERSON BRIDGE CLUB



Website: https://www.bridgewebs.com/anderson/

The new location is the Mt Washington Rec Center, 1715 Beacon St., Cincinnati, OH 45230 Players will pay a \$10 annual membership to the MWRC. Games then cost \$5 each. The annual membership entitles all players to use of the MWRC facility.

CINCINNATI BRIDGE CENTER



Website:

https://www.bridgewebs.com/cincinnaticenter/

All games are subject to change, so please stay current by checking the websites.

We note with sadness that the decades long run of the Women's **Deschapelles Club** has been suspended until and unless attendance improves. The Monday morning game is on hiatus until further notice. Please contact Debbie Cummings <u>dcummings@twc.com</u> about a possible return to active play. Now, let's take a look at how well our clubs are doing.

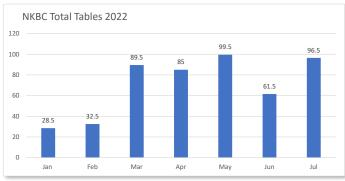
Clubs Count!

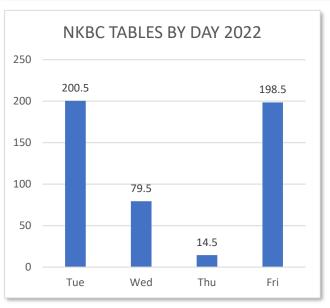
Table counts are the best measure of attendance in bridge. Four people playing in one session are a table. If the same four people play in 2 sessions, that's 2 tables.

Here are the total number of tables played in the NKyBC and the Cincinnati Bridge Cen, the CBC and Anderson BC. The Cincinnati Bridge Center is home to 5 different bridge clubs (3 of which are currently operating) and many bridge related activities.

Northern Kentucky Bridge Club

| 2022 NKBC Table Count | | | | | | | | |
|-----------------------|------|------|------|------|-------|--|--|--|
| Tables | Tue | Wed | Thu | Fri | Total | | | |
| Jan | 10 | 4 | 5 | 9.5 | 28.5 | | | |
| Feb | 16 | 0 | 0 | 16.5 | 32.5 | | | |
| Mar | 34.5 | 21.5 | 5.5 | 28 | 89.5 | | | |
| Apr | 29.5 | 11 | 0 | 44.5 | 85 | | | |
| May | 44.5 | 15.5 | 4 | 35.5 | 99.5 | | | |
| Jun | 33.5 | 10.5 | 0 | 17.5 | 61.5 | | | |
| Jul | 32.5 | 17 | 0 | 47 | 96.5 | | | |
| Total | 201 | 79.5 | 14.5 | 199 | 493 | | | |

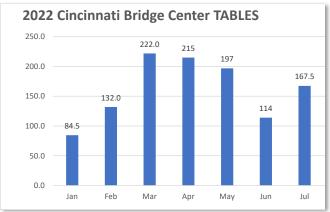




CINCINNATI BRIDGE CENTER

| 2022 | CBC Tables | | | | | | | | |
|--------|------------|-------------------------------|------|------|------|------|--------|--|--|
| Tables | Mon | Mon Tue Wed Thu Fri Sat Total | | | | | | | |
| Jan | 24 | 0 | 12.5 | 21 | 16.5 | 10.5 | 84.5 | | |
| Feb | 35 | 0 | 21.5 | 38 | 22 | 15.5 | 132.0 | | |
| Mar | 44 | 4 | 46.5 | 71.5 | 24 | 32 | 222.0 | | |
| Apr | 41.5 | 10 | 43 | 52.5 | 35 | 33 | 215 | | |
| May | 51 | 0 | 41 | 48 | 29 | 28 | 197 | | |
| Jun | 28 | 0 | 24 | 41 | 14.5 | 6.5 | 114 | | |
| Jul | 25.5 | 0 | 42 | 49.5 | 33 | 17.5 | 167.5 | | |
| TOTAL | 249 | 14 | 231 | 322 | 174 | 143 | 1132.0 | | |





June attendance dropped because of the Flying Pig Regional June 13-17. All but one game at the CBC was canceled the following week due to Covid-19.

Attendance at the CBC is well below expectations and trending in the wrong direction as the summer continues.

Anderson Bridge Club

Games at th4e Mt. Washington center are steady at 4 tables. This is well under the massive games we enjoyed in 2018 at the Anderson Senior Center.

We need more players playing more.

70% GAMES

John Altman Jr and BK Kolkman enjoyed 72.29% game on June 27, 2022 at the Altman's Monday Night U2000 game.

A Guy Collapsed at Bridge...



By Dean Congbalay dcongbalay@comey.com

A guy collapsed at bridge today, and it has really gotten me thinking.

We were two-thirds the way through the game when I heard another player say that

someone was on the floor toward the back of the room.

I got up from Table 9. A retired doctor was already at his side, elevating the 82-year-old man's legs onto a chair.

I called 911. He seemed to be in good spirits and was even smiling -- a rarity for a bridge player! A paramedic voiced that perhaps he was dehydrated. Firefighters placed him on a stretcher and took him to Lakewood Ranch Hospital.

I'm still thinking about the incident.

Before he was taken away, he shared that he lives alone. I asked him if there was anyone he would like us to contact. He asked us to call his son up in New England. His son would then alert his daughter in Denmark.

The guy lives alone. So do I.

If something were to happen to me, I wouldn't have any family nearby either.

Last summer, a very good friend fell in a parking lot. An employee at his building called me, and I went there immediately. He would have been my emergency contact -- but he passed away this spring.

It all makes you think...

A couple months ago, I had my yearly physical. Dr. Oppenheimer told me that I'm due for a routine colonoscopy. He referred a gastro guy here, but I decided to get the procedure done in Columbus, where my mom could take me.

Yes, I could use his referral, but who would drive me? I know that I could ask a neighbor, but that's an hours-long commitment. It just doesn't feel comfortable.

As I was standing at the bridge center waiting on the paramedics today, my buddy Paul looked at me. He's a good egg, and something tells me that he read my mind.

"I would take you anywhere you needed to go if you needed me," he said. I know his words were genuine. I'd do the same for him.

A guy collapsed at bridge today, and it has really gotten me thinking.

2022 Flying Pig Regional



By AJ Stephani

Whew . . . We'll never forget this one!

My heartfelt thanks to everyone who made last week possible -- the team effort in managing an unmanageable situation was amazing. We certainly didn't get

everything right, but we managed to navigate the waters and lose only 30 minutes.

The stories of community, kindness, and cooperation will live for years -- it will take several weeks to document all those little moments that made the week really special. If you know of an anecdote or have a favorite story that you'd like to share, send it along. I'll try to weave everything into a narrative.

Some highlights:

- * The Directors were terrific in taking the lead on their end. I think I had a 30-second conversation with Mike Tuesday morning, he said he had it, and he took over from there. We couldn't have done it without you, Mike.
- * The hotel was amazing -- ACBL President Joanne Glasson marveled at how Nidhi marshalled her troops that morning and throughout the daylong outage. Your efforts to protect and care for our players in an emergency can't be understated, Nidhi. We extend our heartfelt thanks to you, your family, and your entire staff.
- * To the untold players who scrambled to set up tables, scrounge for chairs, find hidden space in the building, grab a broom and prepare the Bridge Center for its biggest

challenge in our 25-year history, well done! We stepped up when we knew people were counting on us, and you represented Cincinnati at its best.

- * To Elenya and the rest of the caddies (who were learning on the fly) -- your flexibility and extra hands to do whatever was needed was remarkable. You provided the glue that held everything together in so many ways.
- * Joanne and Bob, we're honored by your presence, and we're so glad you came out of the week with one whale of a story to tell. It was wonderful having you with us.
- * We had 10 new Life Masters this year! That's the highest number of new engravees on the Pigasus trophy since we started this tradition 10 years ago. Congrats to all the new LMs!
- * We have no idea how many tables we lost due to the power outage, but we still eeked out 45% of the 2019 table count. Before the tournament. I said I would have been ecstatic to reach 50%, so I think we can consider it a huge success.

The future is in good hands with Arun at the helm, and I'll be around and available for advice and information. You will certainly take the Flying Pig in a different direction, and I'm excited to see where it goes. Good luck!

Again, my thanks to everyone, and I wish the Cincinnati bridge community all the best. You've been my home since I entered the ACBL family, and you'll always have that special place in my heart.

Farewell,

(Ed: AJ retired after this year's Flying Pig Regional having served the Unit and District 11 for many many years as Tournament Chair for the Pig. He has passed the baton to Arun Goyal who brings both bridge and business skills to this role. We welcome Arun and offer our support to help keep the Flying Pig Regional among the most attractive regionals in the Mid-West).

Addendum: The Tournament reached 496 tables in 6 days compared to 1150 in 7 days in 2019. Even so, the tournament returned about \$9000 to the Unit treasury. While this is substantially less than what 1100+ tables yield, we can certainly celebrate the earnings as we put them to good use in the Unit.

Interactive Attendees Map

Bulletins

Bidding Quiz - Problems



Bob Jones Quizzes - Unit 124

Every Saturday morning participants get an advanced copy of the Bob Jones quiz. If you'd like to participate, please send an email to Mike at rmikeburnsi@gmail.com. Feel free to

send questions to any commenters. There is rarely one correct answer to bidding problems. You can see all past quizzes on the unit 124 website:

http://www.cincybridge.com/CBA-Weekly-Bidding-Quiz.html

Goren on Bridge: Weekly bridge quiz GOREN BRIDGE JULY 30, 2022 Q1 – Neither vulnerable ♠K QJT 2 ♥6 4 ◆8 7 5 4 ♣8 4

NORTH EAST SOUTH WEST 1D Pass 1S Dbl 1NT 2H ?

What call would you make? Q 2 – North-South vulnerable ♠3 2 ♥A K Q 8 5 ♦J 9 4 ♣K 9 6

SOUTH WEST NORTH EAST 1H Pass 2H Dbl Pass 2S Pass Pass ?

What call would you make? Q 3 – East-West vulnerable ♠A Q 3 ♥A K 7 6 3 ◆7 ♣K 7 6 2

EAST SOUTH WEST NORTH 1C 1H Pass 5D Pass ?

What call would you make? Q 4 – Both vulnerable ♠K 9 4 2 ♥J 8 3 ♦Q 5 3 ♣K J 4

NORTH EAST SOUTH WEST 1H P ?

What call would you make?

Q 5 – North-South vulnerable ♠A K T 7 5 ♥K 9 8 6 ♦7 3 2 ♣8

NORTH EAST SOUTH WEST 1D Pass 1S Pass 2C Pass ?

2C Fd55 :

What call would you make? Q 6 – East-West vulnerable

≜K 8 4 ♥J 9 7 ♦Void **♣**A K 8 7 6 4 3

SOUTH WEST NORTH EAST 1C Pass 1H Pass 2C Pass 2D Pass ?

What call would you make?

Answers on p. 16

Tables, Clubs, Players, Members

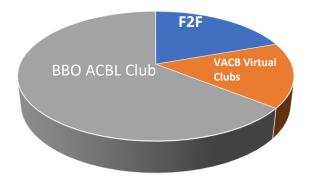
By Steve Moese

This comes from the July 17, 2022 Advisory Council/ACBL Membership meeting and Management's report. Let's take a close look at the ACBL market for club bridge. How have things changed since 2019 (pre-Covid)?

Share of Club Tables

| 2022 | | | | | | | | |
|------------------|---------|---|--------|--------|---------|-------|--|--|
| Month | March | April | May | June | Total* | % | | |
| F2F Clubs | 63228 | 60633 | 63707 | 61625 | 249193 | 19.5 | | |
| Virtual Clubs | 59090 | 54554 | 48331 | 45485 | 207460 | 16.2 | | |
| BBO ACBL Club | 216019 | 205840 | 205499 | 193949 | 821307 | 64.3 | | |
| Total | 338337 | 321027 | 317537 | 301059 | 1277960 | 100.0 | | |
| F2F Clubs Active | 1425 | 1504 | 1520 | 1497 | 1486.5 | | | |
| | *=where | *=where F2F Clubs report average for 4 months | | | | | | |

SHARE OF CLUB TABLES Mar-June 2022



| September 2019 Report | # | % |
|--------------------------|-------------|------|
| Club (In-Person) tables: | 1,532,433.3 | 65.1 |
| Online tables | 822,331.0 | 34.9 |
| Total Tables | 2,354,764.3 | |
| Clubs in Operation*: | 2665 | |

Current share of tables for in-person bridge has grown since March form 12.5% to about 19.5%, however this is far less than pre-Covid shares. Pre- covid, the table counts were 2:1 In-person to face to face. Post-covid they are now 5:1 in favor of online bridge. We have asked management to repurpose Support Your Club Games to compete on PRICE with "Clear Point" BBO games so that a revenue stream appears for clubs struggling to reopen.

In-Person Clubs Active 2022

| | Total | Minus Unit Sanctions | Index |
|-----------------------|-------|----------------------|-------|
| 2019 F2F Active Clubs | 2665 | 2457 | 100 |
| June '22 Active Clubs | 1486 | 1278 | 52 |

Face-to-Face clubs (excluding Unit sanctions for special Unit events) are only at 52% of pre-covid levels.

Member Participation In-Person Bridge

Members playing in F2F bridge now number about 80,000/mo. vs 110,000/mo. in 2019, down about 30.000, but up from March 2022 when only 50K were playing monthly. We need all players to return to in-person bridge.

ACBL Membership Trends

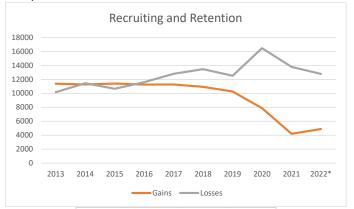
Membership at 138,328 is down 8,471 (-5.8%) versus 1 year ago. Not include over 3000 Guest Members since 2020 of which 468 are active. 1,241 have converted to membership.

We can talk about membership change from two sources – recruitment and existing member retention. Data shows retention losses have begun to subside. However, since many clubs have closed or moved to online play, we are seeing the pipeline for new members drying up.

We can use the ACBL monthly In/Out reports that document changes in membership to highlight the trends over the years. We focus on year end membership data. In 2020 with the onset of the pandemic we see member retention losses skyrocket to levels more than 50% above recent history. Initial focus by Marketing was to stanch those losses and entice current members to remain members. Marketing Strategy 101 – it is much easier to

get a current member to return than it is to create a new member.

As the pandemic wore on and online bridge took hold, people began returning to their lives. They did not return to in-person bridge. Unfortunately, the loss of in-person clubs (-48%) correlates well with the low of new recruits compared to historical levels.



| ACBL Membership Trends | | | | | | |
|------------------------|-----------|-------|--------|--|--|--|
| EOY | EOY Total | | Losses | | | |
| 2013 | 166430 | 11384 | 10157 | | | |
| 2014 | 166182 | 11273 | 11456 | | | |
| 2015 | 166897 | 11407 | 10651 | | | |
| 2016 | 166512 | 11248 | 11602 | | | |
| 2017 | 165207 | 11263 | 12791 | | | |
| 2018 | 162978 | 10934 | 13460 | | | |
| 2019 | 160767 | 10264 | 12522 | | | |
| 2020 | 152385 | 7866 | 16474 | | | |
| 2021 | 141285 | 4193 | 13786 | | | |
| 2022* | 136731 | 4877 | 12789 | | | |
| * throu | ıgh June | | | | | |




The ACBL and the Education Foundation are collaborating on a recruitment program **pilot** where some 75 teachers (and clubs) with proven recruitment achievement will receive additional support to prove they can turn recruitment around at in-person classes and clubs. The pilot will be expanded if successful, and what the ACBL learns about recruitment will be available to all clubs and teachers. The ACBL will provide additional social media advertising support for pilot introductory programs.

Teachers have found that teaching classes online allows them to vastly expand their reach and, using technology like Shark Bridge, provide individual attention in a selfdirected learning environment that students prefer.

What's missing is the BRIDGE to in-person clubs from online teaching and play. That's the immediate focus. Note that BBO has no interest in supporting in-person play.

Bridge Whiz - Fall 2022



From the **ACBL Education Foundation** website:

"As a parent, you'd do anything to give your child a happy, successful life. Now you have a wonderful opportunity to do just that – through the mind-building challenge, great fun, and competitive excitement of contract bridge.

The ACBL Educational Foundation introduces BridgeWhiz, a FREE online course designed to teach children in grades 4 through 12 the essentials of a fascinating game whose benefits, intellectual stimulation, and adventure will last a lifetime.

Learning to play bridge will nurture your child's team and individual competitive spirit. Build social skills. And enhance deductive reasoning and math abilities.

In fact, young bridge players outscored their non-playing counterparts on the 2007 lowa Test of Basic Skills by

39.31% in Science, 24.22% in Math, and 22.74% in Social Science.

- BridgeWhiz is designed for beginner bridge players, with opportunities for graduates to continue lessons at all skill levels through grade 12.
- Twenty 90-minute online classes with class sizes of 20-40 students.
- Classes offered weekly in all time zones.
- Uses Zoom for lessons, SharkBridge platform for structured play and BridgeBaseOnline (BBO) for competitive play
- All teachers are fully vetted and experts in bridge.
- Opportunities to play in youth tournaments locally, nationally and internationally.'

For more information see:

Overview Register Flyer Flyer(Spanish)

This is a great opportunity to attract family and friends to learn bridge together. Pass it along!

What Are the Odds?

By Steve Moese

(Derived from a 2017 lecture on probability).

As bridge players grow our skills, we notice that many of our choices can be improved by attention to the odds of success. Probability is at once fascinating and off-putting. Fascinating because understanding probabilities and how to calculate them offers great reward when we get it right. Off-putting because the theory and equations for many calculations are complex and difficult if not impossible to use at the table. Instead let's have some fun with probabilities to sharpen our thinking without having to become a PhD in statistics.

Some language and definition of terms:

Probability is the likelihood that an event will occur - a number between 0 & 1 (0 = impossibility & 1 = certainty).

Probability = # Win cases /Total (# Win + # Loss) cases

Risk is the potential of gaining or losing a thing of value. What's the best to minimize the risk my contract fails?

Odds reflect the payout necessary to bring a choice to even. Odds are the probability an event will occur divided by the probability that that event will not occur.

What goes into the calculation? We have a random event with a known number of outcomes. When it comes to bridge, the number of outcomes is known, but the possibilities are so many that we use probabilities to guide our bidding and play decisions. Absent information to the contrary, and assuming a truly random deal of the cards, we can calculate that the likelihood of suit distributions:

| | | Unique | Share of | Cumulative |
|---------|-----------------|-------------|----------|------------|
| Pattern | Combinations | Permutation | Hands | Share |
| 4432 | 11,404,407,300 | 12 | 21.55% | 21.55% |
| 5332 | 8,211,173,256 | 12 | 15.52% | 37.07% |
| 5431 | 3,421,322,190 | 24 | 12.93% | 50.00% |
| 5422 | 5,598,527,220 | 12 | 10.58% | 60.58% |
| 4333 | 16,726,464,040 | 4 | 10.54% | 71.11% |
| 6322 | 2,985,881,184 | 12 | 5.64% | 76.76% |
| 6421 | 1,244,117,160 | 24 | 4.70% | 81.46% |
| 6331 | 1,824,705,168 | 12 | 3.45% | 84.91% |
| 5521 | 1,679,558,166 | 12 | 3.17% | 88.08% |
| 4441 | 4,751,836,375 | 4 | 2.99% | 91.07% |
| 7321 | 497,646,864 | 24 | 1.88% | 92.96% |
| 6430 | 350,904,840 | 24 | 1.33% | 94.28% |
| 5440 | 657,946,575 | 12 | 1.24% | 95.52% |
| 5530 | 473,721,534 | 12 | 0.90% | 96.42% |
| 6511 | 373,235,148 | 12 | 0.71% | 97.13% |
| 6520 | 172,262,376 | 24 | 0.65% | 97.78% |
| 7222 | 814,331,232 | 4 | 0.51% | 98.29% |
| 7411 | 207,352,860 | 12 | 0.39% | 98.68% |
| 7420 | 95,701,320 | 24 | 0.36% | 99.04% |
| 7330 | 140,361,936 | 12 | 0.27% | 99.31% |
| 8221 | 101,791,404 | 12 | 0.19% | 99.50% |
| 8320 | 28,710,396 | 24 | 0.11% | 99.61% |
| 6610 | 38,280,528 | 12 | 0.07% | 99.68% |
| 7510 | 28,710,396 | 12 | 0.05% | 99.74% |
| 8410 | 11,962,665 | 24 | 0.05% | 99.78% |
| 9211 | 9,425,130 | 12 | 0.02% | 99.80% |
| 9310 | 2,658,370 | 24 | 0.010% | 99.81% |
| 9220 | 4,350,060 | 12 | 0.01% | 99.82% |
| 7600 | 2,944,656 | 12 | 0.006% | 99.82% |
| 8500 | 1,656,369 | 12 | 0.00% | 99.83% |
| 9400 | 511,225 | 12 | 0.001% | 99.83% |
| | Sub Total | | 99.83% | |
| | 10 Card suits + | | 0.17% | |
| | TOTAL | | 100.00% | |

Calculating the frequency of these combination is eyerolling. What matters are some of the ideas we can cull from this table:

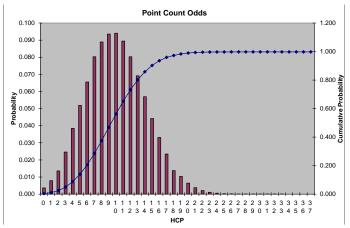
The most balanced shape 4333 is only 5th most likely. 6430 is the most likely shape **with a void** and 5431 with a singleton.

7321 is more than 3.6 times as likely as 7222.

| Any 5 card suit | 45.05% | |
|--------------------|--------|----------------|
| Any 5 card+ Suit | 64.75% | |
| Any 6-card suit | 13.11% | |
| Any 7 | 3.84% | |
| Any 55+ | 5.50% | |
| Balanced Hands | 47.60% | 4432-5332-4333 |
| Semibalanced hands | 16.74% | 5422-6322-7222 |
| Unbalanced Hands | 35.66% | Any 0/1 |

What can we say about High Card Points?

| HCP | Honor Cases | Probability | Cumulative P | HCP | Honor Cases | Probability | Cumulative P |
|-----|-------------|-------------|--------------|-----|-------------|-------------|--------------|
| 0 | 1 | 0.004 | 0.004 | 19 | 4584 | 0.010 | 0.983 |
| 1 | 4 | 0.008 | 0.012 | 20 | 4658 | 0.006 | 0.989 |
| 2 | 10 | 0.014 | 0.025 | 21 | 4584 | 0.004 | 0.993 |
| 3 | 24 | 0.025 | 0.050 | 22 | 4380 | 0.002 | 0.995 |
| 4 | 51 | 0.038 | 0.088 | 23 | 4064 | 0.001 | 0.996 |
| 5 | 96 | 0.052 | 0.140 | 24 | 3582 | 0.001 | 0.997 |
| 6 | 170 | 0.066 | 0.206 | 25 | 3176 | 2.64E-04 | 0.997 |
| 7 | 284 | 0.080 | 0.286 | 26 | 2680 | 1.17E-04 | 0.997 |
| 8 | 445 | 0.089 | 0.375 | 27 | 2184 | 4.91E-05 | 0.997 |
| 9 | 664 | 0.094 | 0.468 | 28 | 1620 | 1.86E-05 | 0.998 |
| 10 | 952 | 0.094 | 0.562 | 29 | 1280 | 4.45E-06 | 0.998 |
| 11 | 1304 | 0.089 | 0.652 | 30 | 952 | 2.20E-06 | 0.998 |
| 12 | 1716 | 0.080 | 0.732 | 31 | 660 | 6.11E-07 | 0.998 |
| 13 | 2184 | 0.069 | 0.801 | 32 | 439 | 1.72E-07 | 0.998 |
| 14 | 2680 | 0.057 | 0.858 | 33 | 268 | 3.52E-08 | 0.998 |
| 15 | 3160 | 0.044 | 0.902 | 34 | 68 | 6.05E-09 | 0.998 |
| 16 | 3650 | 0.033 | 0.936 | 35 | 64 | 9.83E-10 | 0.998 |
| 17 | 3876 | 0.023 | 0.959 | 36 | 25 | 9.45E-11 | 0.998 |
| 18 | 3972 | 0.014 | 0.973 | 37 | 4 | 6.30E-12 | 0.998 |



From which we can see -

- The most common hand strength is 10 HCP (by a whisker over 9). Of course since there are only 40 HCP in a deck, and 4 players, the average HCP holding is 10.
- 7-12 HCP hands account for over half the hands we see (52.7%).
- In a 26 board session it is very unlikely any one hand will hold over 24 HCP.
- An opening 1N (12-14) will likely hold 12 or a poor 13.
- An opening 2N (20-22) will likely have only 20 HCP.
- 0-5 HCP hands occur more frequently than 15-37 HCP hands (14% to 13.9%).

What is the average holding for a 15-17 HCP 1N opening?

(Assume no upgrades or downgrades): **15.8 HCP.** 15-point hands represent 44% of

| НСР | % | Wt.HCP |
|-----|------|--------|
| 15 | 4.4 | 6.6 |
| 16 | 3.3 | 5.3 |
| 17 | 2.3 | 3.9 |
| Sum | 10.0 | 15.8 |

1N (15-17) openings. 16 are 33% and 17 are 23%.

Concepts

When it comes to play one of the first lessons about probability is the finesse. Assume there is no additional information affection what we know about the distribution of the opponent's hands.

| AQx | Chance a simple finesse succeeds – 50% | | | | |
|------|--|--|--|--|--|
| хx | | | | | |
| AJ10 | Chance we get two tricks from this holding - | | | | |
| хх | 75% | | | | |

We can expand the list to discuss the chance one of two finesses in different suits will succeed (about 75%).

| Table In % | Split (Cards in either hand) | | | | |
|------------|------------------------------|------|------|----|--|
| # Out | 0* | 1 | 2 | 3 | |
| 7 | 0.5 | 7 | 30.5 | 62 | |
| 6 | 1.5 | 14.5 | 48 | 36 | |
| 5 | 4 | 28 | 68 | | |
| 4 | 10 | 50 | 40 | | |
| 3 | 22 | 78 | | | |
| 2 | 48 | 52 | | | |

Understanding the probabilities for cards missing from one of our longer fits (2 hands) helps us make good choices.

Where * indicates the SMALLER number of

cards held by either opponent. # Out is the number of missing cards held by opponents. The table values are in %.

An odd number of missing cards are most likely to split evenly. An even number of cards will most likely split unevenly (except when 2 cards are missing!).

Another observation is for the rare case we are missing just two cards. In this case we can calculate the odds shown using the concept of **VACANT SPACES**. Assume we know nothing about the distribution. When we lead at trick 2 toward dummy's AQ in our 11 card trump holding, Left hand Opponent plays low. Do you finesse the missing K or play for the drop?

Count the spaces left in each hand just before you make your play. Left Hand Opponent has 11 cards left, and Right Hand Opponent has 12 card left. That means at trick 2, Right Hand Opponent is 12/(11+12) = 12/23 or 52.17% likely to hold the missing K. (If we wind back the play to before trick 1, the calculation says LHO has 12 and RHO has 13 spaces for a 12/25 likelihood or exactly 52%). We can use this information to create a success table that suggests the likelihood that a missing honor will drop:

| # Out | % H | % Hx | %Нхх |
|-------|-----|------|------|
| 2 | 52 | 48 | |
| 3 | 26 | 52 | 22 |
| 4 | 12 | 41 | 37 |
| 5 | 6 | 27 | 41 |
| 6 | 2.4 | 16 | 36 |
| 7 | 1 | 9 | 27 |
| 8 | 0.4 | 4 | 18 |

H stands for an Honor like K, Q or J. We can use this table to define some very useful guidelines.

Let's rearrange what's in the table to express it in a more useful easy to read way:

| Probability that this honor drops: | | | | | | |
|------------------------------------|----|-----|-----|-----|--|--|
| # Out | K | Q | J | 10 | | |
| 2 | 52 | 100 | 100 | 100 | | |
| 3 | 26 | 78 | 100 | 100 | | |
| 4 | 12 | 52 | 90 | 100 | | |
| 5 | 5 | 31 | 73 | 96 | | |
| 6 | 3 | 19 | 54 | 87 | | |
| 7 | 1 | 9 | 38 | 71 | | |

How is this useful? Well, if a finesse is 50%, then knowing when a drop is a better play might help find the line with lowest overall risk.

Why does that matter? This speaks directly to the concept of combining chances in the play of the hand.

To combine INDEPENDENT chances, we multiply the probabilities. Remember our fair coin? Well, what is the probability that if we flip the coin we get 4 heads in a row? Since the coin is fair and the flip is a random event we simply multiply as follows:

4 flips =
$$\frac{1}{2}$$
 x $\frac{1}{2}$ x $\frac{1}{2}$ x $\frac{1}{2}$ x $\frac{1}{2}$ = 1/16 = 6.25% (0.0625)

When we multiply fractions less than 1, we always get a smaller fraction.'

The same logic applies to finesses. Assuming randomly dealt hands with no additional information about distribution, 4 finesses would have the SAME poor probability of succeeding.

4 finesses = $\frac{1}{2}$ x $\frac{1}{2}$ x $\frac{1}{2}$ x $\frac{1}{2}$ = $\frac{1}{16}$ = 6.25% (0.0625)

That argues against taking all possible finesses.

The Whole Bridge Hand - Plan your campaign

- 1) Use **ALL** your information Bidding & Play
- 2) Start with a flexible picture of declarer/opponent
- Count hand winners and losers ("off the top") and SLOW LOSERS
- 4) Count entries
- 5) Count **stoppers** in threat suits.
- 6) Count **HCP** Your total and their total
- 7) **Combine your chances** Source of Tricks/Trick Packets
- 8) Avoid the **DANGER HAND.** Assume perfect defense.
- 9) Modify plan as you learn Show-outs are GOLD

Yes, this is a bit of work, but you did say you wanted to improve your game. Right? How to play suits — wrong when done alone — right when done in the context of whole hand. Know the # tricks needed.

KEY:

What Plan has the Best Chance? (make my contract). How do we combine chances???

The total chance cannot exceed 1 nor be less than zero.

- 1) Choose so that when chance fails, you are still ALIVE.
- 2) Your best first chance will maximize your success for all remaining chances.
- 3) Leave short suits until the end.
- 4) Cash winners in your long side suit (drop honors)
- 5) Finesse long suits into safe hands.
- 6) Avoid finesses completely if possible

Let's try a simple example. Your contract depends on a finesse in one suit or on a 3-3- break in a different suit. If the 3-3 break fails you are down immediately. If the finesse fails you can still try for the 3-3 break.

Without an example hand to look at, you can see that we should try the finesse first then if it fails, we should try the 3-3- break. But what is our likelihood of success?

Total = $p(Win) + P(Loss) \times (P \text{ option 2 win, etc.})$

Here we have only 2 options. If the finesse wins, we make the contract. That's 50%. If it doesn't win then we have the 3-3 break. That probability is not 36%, but 36% of the remaining 50% left by the failed finesse.

$$P_{\text{success}} = 50\% + 36\%(50\%) = 68\%$$

a pretty sound chance for a game.

Let's try a few more examples. **Example 1:**

| ♠ QJ432 | N | ♦ 1098 |
|----------------|---------|---------------|
| ♥ AK2 | W E | 7 1064 |
| ♦ Q3 | S | ♦ AK65 |
| ♣ J456 | Lead ♥3 | ♣ KQ2 |

Planning your campaign is outlined in shorthand under the thumbnail assessment

Contract 4♠ (Opps pass throughout)

Thumbnail assessment

W: 5 L: 3 Fast, 1 Slow Entries W3 and E2

Stoppers: \checkmark 2, **SoT:** \triangleq (3), \triangleq (2) (Source of Tricks)

If you attack Trumps immediately, you will lose to the ♠A and they will continue ♥. Another trump or ♠ by you and they will win the 3rd ♥, leaving you down 1 (you have either a ♠ or a ♠ left to lose). What is you plan? (Answer 1)

Answer 1

Example Hand: Contract 4♠ (Opponents pass throughout) W: 5 L: 3 Fast, 1 **♦** 1098 ◆ QJ432 Ν **7** 1064 Slow ♥ AK2 W E Entries W3 and E2 ♦ Q3 ♦ AK65 S Stoppers: ♥2, ↓ J456 Lead ♥3 KQ2 SoT: **♠** 3, **♣**2

The threat to making 4♠ is the slow loser in the ♥ suit! You cannot draw trumps (2 losers) - you lose the ♥ stopper race (2 stoppers – they started first). You must bank on the ♦ splitting 4-3 (87%) and cash 3 ♦ tops for a ♥ discard. Now you can afford to lose 2♠ and 1♠. Note – if they lead a ♦, draw trumps immediately. Your slow stopper will go away on the 3rd ♦, but there's no need to take the 13% risk of a bad ♦ split. Now you make if ♦ are 5-2!

Example 2: Suit Split Decision

| AQ1076 | |
|--------|--|
| К3 | |

Do you finesse for the J? Why/Not? (Answer 2)

ANSWER 2

Absent additional information the finesse is worth 50%. If we are looking for the J, then we can win when the J is singleton, doubleton or Jxx in either hand. Combining those chances results in 2.4 + 16 + 36 = 54.4% so cashing tops is better.

Example 3 – Suit Split Decision

AJ975 K1086 You play the K and LHO follows with the 2 RHO with the 3. You play the 6 toward dummy and LHO plays the 4. **Finesse or drop?** (Answer 3)

ANSWER 3

The Qxx w/ LHO is 6.21%. The Qx with RHO is 6.78%. The ratio 6.78/13 = 52.2%. Any 2-2 break is 40% while a 3-1 break is 50%. 2-2 has 12 cases. 3-1 has only 8. So the specific case for 3-1 is more likely (absent additional information). Vacant spaces says LHO has 11 while RHO has 12 before declarer's choice. 12/23 = 52.2% the Q is with RHO.

Example 4 – Suit Split Decision

AQ97 K108 You play the 10 to the Q and the 7 to the K, RHO playing 2,4 and LHO playing 3, 5. Now you continue the 8 and LHO plays the 6. **Finesse or**

drop? (Ans 4)

ANSWER 4 You have seen 3 insignificant cards from LHO and 2 from RHO. That leaves 10 spaces for LHO and 11 for RHO. Therefore the probability that the J is with LHO is

11/(10+11) = 52.4%. **DROP!** (Taking more than 1 finesse **REDUCES** your chance of success in many cases).

Example 5: What is your chance of success?

| ♠ AQ | N | ♦ 98 |
|-------------|------------------|-------------|
| ♥ AKJ72 | W E | ♥ Q10654 |
| ♦ AQ | S | ♦ J65 |
| ♣ J456 | Lead- ♥ 3 | ♣ AK10 |
| | | |

Thumbnail assessment W: 9 L: 0 Fast, 3 Slow

Entries W5 and E3

Stoppers: 1♠ 1♦ 2♠ **SoT**: ♠ (3); ♦(2) Plan 6♥ (Answer 5)

ANSWER 5 - A finesse-aholic will look at this hand and see 3 finesses, draw trumps in 2-4 rounds and begin. 3 Finesses here are independent (different suits, different players) so the odds of all 3 are ½ x ½ x ½ or 12.5 %. They need only 2 of the 3 finesses. How do you calculate the probability? Consider this "success table" for the possible outcomes:

| Α | W | W | W | W | L | L | L | L |
|---|---|---|---|---|---|---|---|---|
| В | W | W | L | L | W | W | L | L |
| С | W | L | W | L | W | L | W | L |

The 3 different suits are A, B, and C. W is a

winning finesse, and L is a losing finesse. The table shows all possible combinations of W's and L's. We can count 4 cases where there are 2 or more W's and 4 cases where there are fewer than 2 W's. The probability that 2 of 3 independent finesses succeed is 50%. (The calculation for three independent cases with one of 2 outcomes is 2^n . Here $2^3 = 8$ total cases)

The **intermediate player** might realize that after pulling trumps if the ♣ finesse works and they split 3-3, they can pitch a losing ♠ on the long ♠, Combining chances that way means:

50% ♣ finesse x 36% 3-3- split = 18% 50% ♦ Finesse x 82% remaining = 41% TOTAL CHANCE: 59% a useful improvement.

A **budding expert** reasons that

Cash the ♣ AK = 18% +

% Time North has 0, 1, 2 ♣ = 26% (NOT Q, Qx)

◆ Finesse (50% x 56%) = 28%

TOTAL 72+%

♣ QJ432
 N
 ♣ AK987
 ▼ 64
 ◆ KJ3
 ♣ AJ4
 Lead ♥3
 ♣ K102

Satisfied? **Look deeper!** Treat the hand as "one of 2 finesses": Finesse ♣. If win, cash ♣ tops. If no ♣Q,

finesse \bullet . If lose, long \bullet goes away on $3^{rd} \bullet$. Likewise if \bullet finesse loses, we need only the \bullet finesse to win (Pitch the losing \bullet on the \bullet) - a 75% play.

Steve's Tips:

- 1) Always choose the plan with the best probability
- 2) Find a good plan? LOOK AGAIN. FIND ANOTHER
- 3) When faced with equal choices, choose the option that allows you to **STAY ALIVE** longest (Take more chances)
- 4) Any Chance is better than NO Chance
- 5) NEVER take a PRACTICE FINESSE.

Rank the Numbers Solution:

- 1) The number of auctions possible in contract bridge. 128,745,650,347,030,683,120,231,926,111,609,371,363,122,697,557
- 2) The number of hands 4 people at the same table can hold in bridge. 53,644,737,765,488,792,839,237,440,000
- 3) The number of hands one person can hold in bridge. 635,013,559,600

BONUS QUESTIONS – Use the IMP chart to estimate the probability for game and slam. (MP pairs depend on what pairs do – this is unpredictable and cannot be used to estimate game chances as each field is different (skill, people, aggressiveness, etc.). BREAKEVEN is the success probability that makes the expected gain equal to the expected loss – over a large number of contracts.

| | Ga | Games Small Slam | | | | Grand | l Slam | |
|---------------|------|------------------|------|-----|------|-------|--------|------|
| Туре | V | NV | ٧ | NV | V | NV | ٧ | NV |
| Score+ | 620 | 420 | 1430 | 980 | 2210 | 1510 | 2210 | 1510 |
| Score- | -100 | -50 | -100 | -50 | -100 | -50 | -100 | -50 |
| Not Bid | 170 | 170 | 680 | 480 | 1460 | 1010 | 710 | 510 |
| Win | +450 | +250 | 750 | 500 | 750 | 500 | 1500 | 1000 |
| Lose | -240 | -190 | 750 | 500 | 1530 | 1030 | -780 | -530 |
| IMPs W | 10 | 6 | 13 | 11 | 13 | 11 | 17 | 14 |
| IMPs L | -6 | -5 | -13 | -11 | -17 | -14 | -13 | -11 |
| Break Even | 38% | 45% | 50% | 50% | 57% | 56% | 43%* | 44%* |

*If opponents bid game, then bidding a Grand Slam is Poor. With 12 tricks, a slam gains +11NV & +13V IMPS, the grand loses -11NV Imps and -13V, swinging -22NV & -26V Imps. Avoid grand slams when they only bid game. Need 14 tricks.

Vulnerable games are worth extra and require less of a success chance to pay off. Nonvulnerable games actually a better chance to pay out. Small slams should be no worse than 50%. Grand slams should be bid only when better than 50% (57%) But if opponents only bid game, you risk losing more than you gain – a small slam would be a big enough gain.

BQ2: Contract 6♠. Trumps are 2-2.

What are your chances? Which finesse do you take? Remember a practice finesse is a finesse that creates no tricks and only adds risk to your plan. Get this right and you are not a *finesse-aholic*.

ANSWER: **NO FINESSE!** Clear ♠&♥. Play 3 rounds of ♦ from the top. 100% 12 tricks. Check out why.

| Some useful percentages: | <u>%</u> |
|--|----------|
| Need 1 of 2 finesses | 75 |
| Missing cards split 3-2 | 68 |
| Missing cards split 4-3 | 62 |
| Q drops in 3 rounds when holding 7 cards | 54.4 |
| Pure Finesse | 50 |
| Need 2 finesses of 3 available | 50 |
| Q drops in 3 rounds when holding 6 cards | 37 |
| Need 3 finesses of 4 available. | 31 |
| Need 2 finesse of 2 available | 25 |
| Need Finesse & 3-3 split same suit | 18 |

Odds against a player being dealt

(Playing 26 boards twice a week expect)

| 13 card suit = 169,066,442 to 1 | Once every 60 000 years! |
|----------------------------------|--------------------------|
| 8 cards in 1 suit = 213 to 1 | Once a month |
| 7 cards in 1 suit = 28 to 1 | Once a session |
| 6 cards in 1 suit = 6 to 1 | Four times a night |
| at least 1 singleton = 2 to 1 | Once a 2- board round |
| at least 1 void = 19 to 1 | Once a session |
| AKQJ10 in a suit = 500 to 1 | Once every three months |
| four Aces = 378 to 1 | Once every two months |
| a hand with no points = 278 to 1 | Once a month |
| a Yarborough (no10) = 1827 to 1 | Twice a year |
| a pair having 26+ HCP = 8 to 1 | Three times a night |
| 33+ HCP 6 NT = 288 to 1 | Once a month |
| 37+ HCP 7 NT = 11600 to 1 | Once every two years |
| | |

References:

Richard Pavlicek Bridge Site: http://www.rpbridge.net//
http://www.rpbridge.net/4b00.htm

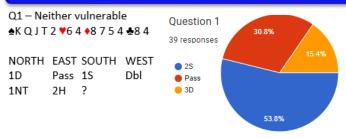
Bridge CC Analyzer:

https://bridge.esmarkkappel.dk/main/main.html
H. W. Kelsey & M. I. Glauert, Bridge Odds for Practical Players
E Kantar, Take All Your Chances (2009) Masterpoint Press
Andrew Gumperz, "Gambling at Bridge Part V – Grand Slams"
Relevant Percentages for Bridge Players:

https://www.bridgewebs.com/taverham/Probabilities.pdf

Card sense is when it's technically right to do something, the little man that sits on my shoulder or anyone else's shoulder says, "Don't do that." And you say to yourself, "Well, wait a minute, that's the right way to play." And he says, "Yeah, but you don't wanna play that way." That instinct is card sense. It's almost an ability to feel where the cards are. It's something that you can't buy, you can't find; you're born with. The ability to do the right thing at the wrong time or really to do the wrong thing at the right time. -- Barry Crane

Bidding Quiz - Answers



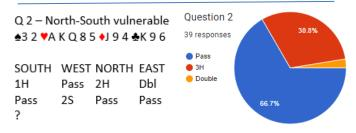
Bob Jones $2 \triangleq$ 4-card support for partner's diamonds gives us courage. Not to bid $3 \spadesuit$, but to compete once more in our excellent suit. Bid $2 \spadesuit$.

Bob Fisk 2 This is the same bid you were about to make before your RHO so rudely interrupted—weakish and to play with 5+ Spades. You don't really care that your partner has only two Spades (well, I don't care).

Joe Muenks <u>3</u> • Playing support doubles or not I bid a non-forward going 3 • given partner has shown 4 diamonds (we only open 1 • with 3 when 4-4 in the majors).

Steve Vogel $2 \bullet$ I have a near self-sufficient spade suit, and I am not willing to sell out to $2 \checkmark$. $3 \diamond$ is a possibility, but I would prefer not to bid to the 3-level with this minimum hand.

Steve Moese 2♠ More important to tell partner I can compete with 5 spades than to compete to 3♦ in what might be only an 8-card fit. Besides, this hand is all about spades, right?



Bob Jones <u>Pass</u> Bidding again would just be rebidding the same values. Pass.

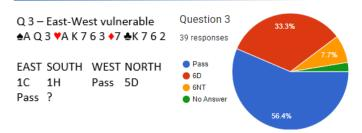
Bob Fisk $\underline{\mathbf{X}}$ This isn't for penalty—this simply says that you aren't willing to sell out to $2 - \mathbf{A}$. Partner

might hold something like xxx Jxx KQTxx Qx, and you're cold for three Hearts (opponents are making 2♠).

Joe Muenks <u>Pass</u> Act or do not act over the double but do not get pushed to the 3 level with half the points and only 8 trump. 3♥ over double shows 6 hearts and a minimum; 3♥ over 2♠ by partner shows 4 hearts and a minimum. Here play good defense and try for +50 which scores well compared to those with -100 in 3♥.

Steve Vogel <u>Pass</u> I have a minimum hand and my balanced distribution is less than ideal. Partner would likely have bid 3♥ with 4-card support, so I will follow the law of total tricks and pass.

Steve Moese <u>Pass</u> This tests your partnership discipline. What matters in a competitive auction for a partial is how many trumps we have, not how many HCP we have. We compete to the 3-level when we have a 9-card fit (and useful shortness in the short trump hand). By passing 2♠, North says "I don't have 4 trumps" (or I have 4333 and too weak to compete).



Bob Jones <u>Pass</u> You have a great hand for partner but bidding again is not justified. Pass

Bob Fisk <u>Pass</u> What else? Partner isn't bidding 5♦ to get your opinion on where to play the contract. If 5♦ goes down, and you were supposed to be in 3NT, guess whose fault it is? It's hard to construct a hand where 5♦ could be the right bid. Let me know if you come up with one.

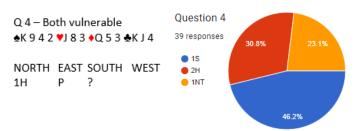
Joe Muenks <u>Pass</u> Epls, I play jumps so many ways, but if partner fails to bid 2♣ first, hearts is not trump. If partner bids 2♣ then any number of diamonds that is game forcing with diamonds (a good hand). Here partner wishes to play 5♦ (xx, x,

KQJxxxxxx, x) and you have enough cards it should be an easy make.

Steve Vogel 6NT Partner bid 5♦ knowing only that I had a 5-card heart suit and 7+ points. I expect partner to have a solid diamond suit (probably 9 of them) and likely nothing else. My holdings in the other suits should provide enough to come to 12 tricks in notrump. Could partner have long diamonds without the Ace? I suppose so, but you live only once.

Steve Moese <u>Pass</u> Partner has alternatives to show us a hand that is strong and that might support a slam opposite an average opening bid. They did not choose those approaches. (All would start with a simple 2 cuebid, or, if your methods require, a GF Jump Shift in diamonds (Some require the cuebid to show a fit with overcaller's suit).

WARNING - Some might think that 5♦ could be exclusion Key Card Blackwood - That is remotely possible (I would not use it after a simple overcall), but requires agreements not in evidence for this problem. Also holding a singleton diamond with neither opponent mentioning diamonds, partner cannot possibly hold a void in diamonds (what Exclusion Keycard shows).



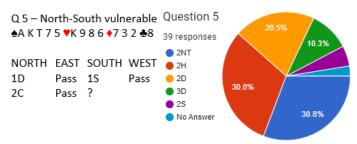
Bob Jones $2 \checkmark$ When you have heart support, you should not bid $1 \spadesuit$ unless you are good enough to jump to $3 \checkmark$ at your next turn. Is this hand good enough? We don't think so. Bid $2 \checkmark$.

Bob Fisk 1 Unless you play Flannery, partner could easily hold QJxx AQxxx J QTx, and a Spade contract will play better than a Heart contract. If partner doesn't have four Spades, you'll simply bid Hearts at the appropriate level when it gets back to you.

Joe Muenks <u>1NT</u> Playing 2/1, our goal is to find an 8 card major so we run through a forcing NT to show a 3 card limit raise in hearts since we found one. Playing standard, we bid 1♠ then jump in hearts to show the 3 card limit raise.

Steve Vogel **2** I have 10 hcp, but my hand is aceless, I have no ruffing value and my spots are poor. I will downgrade the hand to a constructive raise, but I will accept any game try partner may make.

Steve Moese 2 Yes, we have 10 HCP. However we also have 9-9.5 losers - not the shape for an Invitational Heart raise with 3 trumps. I do not bid spades on 4 when I want to make only a mixed raise. I require 5 spades or a better hand (8 losers). So I settle for a rich 2 and plan to accept any game try that makes sense.



Bob Jones <u>2NT</u> 2♥ would be fourth suit forcing – an artificial game force not even promising hearts. Choose between 2♦, 3♦, and 2NT. We prefer 2NT.

Bob Fisk N/A I bid 2♠ over 1m with this hand to show exactly five Spades, four Hearts, and invitational values. Perfect! Without that gadget, this hand is hard to bid.

Joe Muenks <u>2NT</u> This is close to warranting a try with 2♥ (game forcing), but when the hands are a mismatch, stay low, so even with my good 5 card suit and 10 prime points, I'll just invite with 2NT. If partner has 14 or more, or a good 13, they can bid 3♥ [with 4], 3♠ [with 3] or 3NT [1-2 spades and 1-3 hearts] to show their hand.

Steve Vogel <u>2NT</u> I cannot bid 2^{\checkmark} , as that would be 4th suit forcing to game. My choices are 2NT, 3^{\diamond} or 2^{\diamond} , which I would rank in that order. I believe 2NT

best describes the value of my hand. If my spades were A10xxx and my diamonds were Kxx, I would choose 3. instead.

Steve Moese <u>2NT</u> The value bid. Yes, I have 4 hearts, but I cannot rebid them here because hearts is the fourth suit and a 2 bid would be game forcing. 2NT says I have invitational values and stoppers in the majors (in context of this auction). If partner has 4 hearts, they can bid 3 if they are willing to accept my invitation. While I am unbalanced, I reserve the jump to 3 for hands that hold 4 diamond cards and cannot stop hearts.

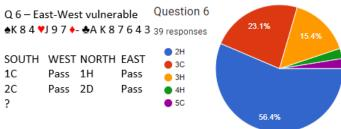
<u>Theme</u> - when partner bids a new suit after an invitational bid, we are forced to game.

<u>Second theme</u> - When partner opens a minor suit, hands that hold 5 spades and 4 or 5 hearts can be difficult to bid. There is an expert treatment that solves the rebid issues well:

UMJOODO (aka Reverse Flannery or YrennelaF) stands for Unusual Major Jumps Over One Diamond (Minor) Opening. The original mnemonic was derived from its use in Precision. (There the 1♣ opening is reserved for strong hands so many hands 2/1 or Standard players open 1♣ are opened 1♠ instead). For details see:

https://www.advinbridge.com/this-week-in-bridge/257

If you adopt Reverse Flannery, be sure to discuss what 1m - 1♠ - 1NT - 2♥ means - not trivial.



Bob Jones 3♥

This hand will be a powerful dummy for hearts. Bid $3 \checkmark$.

Bob Fisk 2 Partner's 2 bid is forcing for one round, and often artificial although we rarely alert it. If partner wasn't looking for 3-card Heart support, they'll clarify that with their next bid, and you'll end up in 3NT.

Joe Muenks $3 \checkmark$ We open a suit and rebid it with 6 and a minimum or stretch hand, so our $2 \spadesuit$ has

hidden a lot of our actual playing strength. Whether playing 2♦ natural or artificial (NMF), partner shows 5♥. The jump to 3♥ is game forcing but reserves room for your unlimited strength partner to cue spades and hear of your diamond control, which might be just what she needs for slam.

Steve Vogel 2 Partner's bid is New Minor Forcing for one round, and my first obligation is show 3-card support for his/her major suit. My hand is not strong enough for a splinter bid in diamonds (4♦).

Steve Moese 3♥ Our hand has gone up in value after partner's 2♦ bid. We have 3 cover cards, and a useful void. We fully expect partner to have at least 5 hearts. Let partner know about our interest in a heart game. (Since we never rebid 2 ♣ when holding 4 Hearts in this auction, partner cannot be misled by our jump raise).

When partner is unlimited (as here) it's usually good to avoid jumping directly to game - partner might have interest in slam. Jumping might shut down important exploration, rendering slam a guess at best.

Flying Pig Results

Road Hog Open Pairs - 13.0 Tables / Based on 39 Tables

| MPs ABO | C Names | Score |
|-----------|---|--------|
| 25.73 1 | Tom Bishel - Siraj Haji, Columbus OH | 61.69% |
| 19.30 2 | Ming Sheng, Los Altos CA; Richard Chan, Markham ON | 57.46% |
| 14.47 3 | Adam Burton, Dayton OH; Scott Gates, Miamisburg OH | 57.11% |
| 14.25 4 1 | Cliff Pleatman, Cincinnati OH; Stephen Vogel, West Chester OH | 55.32% |
| 8.58 5 | Cheryl Schneider, Columbus OH; Terry James, Upper Arlington OH | 54.91% |
| 10.69 6 2 | Stephen Lonski, Englewood OH; Barbara Levinson, Cincinnati OH | 54.74% |
| 6.43 7 | William Higgins, Cincinnati OH; Yauheni Siutsau, Loveland OH | 54.33% |
| | | |

| 0.02 | Robert Lail, Beckett Ridge OH | 52.28% | 12.49 1 | Nalin Mehta - Bhupen Joshi, Cincinnat OH; Arun Gupta - Ambrish Bansal, We | |
|------------|--|----------------|------------|--|---------|
| 6.01 4 | Sherry Allison - Rick Ramey, Columbus OH | 51.93% | | Chester OH Michael Thill - Cyril Horvath - Mary | |
| 4.75 5 | David Whitesell Vellow Springs OH: | 50.92% | 8.74 2 | Horvath, Dayton OH; Tom Griswold, Centerville OH | |
| 2.67 | David Wolfgang, Bowling Green KY; Allen Rudd, Madisonville KY | 50.20% | 5.62 3 | John David Adkins, Lucasville OH; John Matuszkiewicz, Logan OH; Sue Gross - | |
| Roa | d Hog Gold Rush Pairs - 11.5 Tabl | es | | Nancy Donaldson, Columbus OH Amy Gerowitz - Joanne Earls - Mike | |
| MPs 7 5 3 | Names | Score | 2.50 4 | Burns, Cincinnati OH; Betty Torello, Blu Ash OH; Jeremy Lewis, Lexington NC | ie |
| | Erin Oblinger, Cincinnati OH; Betty | | Pig in a l | Poke Open Pairs - 18.5 Tables / Bas | sed on |
| 5.79 1 | Murdock, Milford OH | 59.27% | 8 « . | 51 Tables | |
| 4.99 2 1 | Stephen Messinger, West Chester OH Sandra Fielman, Mason OH | 5 6.37% | MPs AB | C Names | Score |
| 3.74 3 2 1 | Charles Middleton, Dayton OH; James Rader, Fairborn OH | s 56.25% | 33.08 1 | Richard Chan, Markham ON: Ming | 61.44% |
| 2.81 4 3 2 | Jim Steinke, Loveland OH; Linda Costura, Cincinnati OH | 55.80% | 24.81 2 | Ioann Glasson - Boh Glasson | 60.76% |
| 2.11 5 4 3 | Diane Russell, Columbus OH; Kathrin Fellows, Powell OH | 55.30% | 18.61 3 1 | William Davis Levington KV: R Rlaine | 60.07% |
| 2.02 6 5 | Philip Hinkle - Arianne Hinkle, Columbus OH | 55.04% | 13.96 4 2 | Stenhen Vogel West Chester OH: A I | 58.31% |
| | Porky Pig KO-1 Final - 4 Tables | | 11.03 5 | Cheryl Schneider Columbus OH: | 58.00% |
| MPs Ranl | | | 9.45 6 | Darrow Neves, Indianapolis IN; | 57.79% |
| | Sue Lan Ma, Akron OH; Peter Petruzzellis, Scarborough ON; Dallas | | 3.13 | Wagner Van Vlack, Carmel IN | 37.7370 |
| 29.12 1 | Moore, Trotwood OH; Jeffrey Gargrave, Dayton OH | | 8.27 7 | Michael Hellmer, Indianapolis IN; Kendra Bridges, Chicago IL | 56.19% |
| 20.20.2 | Timothy Martin, Fort Thomas KY; Gail | | 7.35 8 | Michael Gladfelter - Mary Jane Gladfelter, Columbus OH | 55.42% |
| 20.38 2 | Zimmer, Cincinnati OH; Peggy Ammor - John Taylor, Burlington KY | 1 | 6.62 9 | Scott Gates, Miamisburg OH; Robert Zangri, Centerville OH | 54.79% |
| 13.10 3 | Amy Fisher - Joe Fisher - Mike Ma - Diane Travis, Cincinnati OH; Arun Goyal, West Chester OH | | 10.47 3 | Margaret Young, Cincinnati OH; Judy Ruehl, Batavia OH | 54.60% |
| | Michael Purcell, Loveland OH; | | 7.85 4 | 2 Mark Ambrose - Beth Dlutowski, Louisville KY | 54.55% |
| 5.82 4 | Stephen Moese, West Chester OH; Dennis Schultz, Harrison OH; John Williams, Cincinnati OH | | 6.20 5 | Isaac Stephani, Cincinnati OH; Pam Campbell, Fairfield OH | 53.91% |
| F | Porky Pig KO-Bkt 2 KO - 4 Tables | | 5.32 6 | Joe Pike, Edgewood KY; David Dressman, Burlington KY | 52.30% |
| MPs Ranl | c Names | | 4.11 | 3 Charlene Richardson, Mount Forest ON; Rick Jordan, London ON | 49.62% |
| | | | | | |

| 3.08 | Phyllis Mendoza - Janet Thurnau, Cincinnati OH | 47.50% | Side Series C - 6.0 Tables | | | |
|---------|---|--------|----------------------------|---|------|--|
| | | | MPs A B (| C Names Score | 'n | |
| Pig in | a Poke Gold Rush P - 15.0 Tables / on 14 Tables | Based | 3.64 1 | Fred Prasser, Jonesville MI; Robert Bell, Hillsdale MI | 75% | |
| MPs 7 | 5 3 Names | Score | 2.73 2 | John Masters, Naples FL; Nancy Grote, Cincinnati OH 57.9 | 92% | |
| 6.89 1 | Judy Rice - Peter Rice, Loveland OH | 60.57% | 2.05 3 | Judy Lea Weber - Fred Weber, Concord NC 57.0 |)8% | |
| 5.51 2 | Tim Oppelt - Joanne Oppelt, Cincinnati OH | 59.27% | 2.21 4 1 1 | Earl Rivers - Bruce Tepper, | 25% | |
| 4.13 3 | Debbie Marhefka, Upper Arlington OH; Skip Yassenoff, Columbus OH | 56.94% | 1.66 2 | Cincinnati OH Jan Kiefhaber - Betsy Coith, 55.4 | 12% | |
| 3.10 4 | Debra Chavez, Cincinnati OH; Stephanie Jones, Terrace Park OH | 55.33% | | Cincinnati OH Linda Bracken - Rose Ann Samuels | | |
| 2.66 5 | David Frantz - Linda Frantz Louisville | 54.95% | 1.43 3 2 | Dayton OH Side Series C - 5.0 Tables | 00% | |
| 1.97 6 | Stephanie Gilchrist - James Gilchrist, | 53.71% | | | | |
| | Knoxville TN Betty Murdock, Milford OH; Erin | | MPs A B (| | e | |
| 1.91 7 | Oblinger, Cincinnati OH | 53.21% | 2.84 1 1 1 | Janet Willenborg - Phyllis Mendoza, 61.5 Cincinnati OH | 50% | |
| 1.57 | Fred Prasser, Jonesville MI; Robert Bell, Hillsdale MI | 51.69% | 2.13 2 2 2 | Bruce Tepper - Earl Rivers, Cincinnati 61.0 | 00% | |
| 1.99 | Wayne Dunn, Lebanon OH; Allan Reeves, Mason OH | 51.34% | 1.75 3 | Dean Congbalay, Longboat Key FL; Dennis Kalberg, Milford OH 55.0 | 00% | |
| 1.49 | 4 Sheila Drennen, Springfield OH; Nancy Mohan, Dayton OH | 50.00% | 1.23 4 3 | Fred Weber - Judy Lea Weber, Concord NC 52.5 | 50% | |
| | Porky Pig KO-Bkt 2 KO - 4 Tables | | Tuesda | ny Swiss Teams - 43 Tables / Based on | n | |
| MPs R | ank Names | | | 97 Tables | | |
| | Nalin Mehta - Bhupen Joshi, | | | | | |
| 12.49 1 | Cincinnati OH; Arun Gupta - Ambrish Bansal, West Chester OH | 1 | MPs A | X Y Names Sco Michael Heins, Cocoa Beach FL; | ore | |
| 8.74 2 | Michael Thill - Cyril Horvath - Mary Horvath, Dayton OH; Tom Griswold, Centerville OH | | 30.53 1/2 | Bharat Rao, Berwyn PA; Thomas Koralewski, Avon IN; Alex Khrakovsky, Columbus OH | 0.00 | |
| 5.62 3 | John David Adkins, Lucasville OH; | | 30.53 1/2 | Tom Bishel - Cheryl Schneider, Columbus OH; Terry James, Upper Arlington OH; Toni Bales, Pickerington OH | 0.00 | |
| | OH Amy Gerowitz - Joanne Earls - Mike Burns, Cincinnati OH; Betty Torello, | | 19.63 3 | A J Stephani, Cincinnati OH; Joann Glasson - Bob Glasson, Pennington 89 NJ; Ryan Schultz, Dayton OH | 9.00 | |
| 2.50 4 | Blue Ash OH; Jeremy Lewis, Lexington NC | | 14.72 4 | Ming Sheng, Los Altos CA; Richard Chan, Markham ON; Isaac Stephani, Cincinnati OH; Jacob Freeman, Toronto ON | 3.00 | |
| | | | | 20 P a g | g e | |

| 11.63 | 5 | | Judy Ruehl, Batavia OH; Barbara Levinson - Peggy Barrett - Barbara Boswell, Cincinnati OH John Grantham, Bentonville AR; | | 2.51 | | Charles Driscoll, Westerville OH Bob Davis, Delaware OH; Rex Miller, Columbus OH; Rex Miller Massillon OH | 55.00 |
|-----------|---------|-----|---|-------|--------|--|---|--------|
| 9.97 | 6 | | Craig Kavin, Newbury Park CA; Jon Brissman, Indianapolis IN; Rebecca Rogers, Henderson NV | 83.00 | | V | Ved Eve Side Game - 3.0 Tables | |
| | | | Sue Lan Ma, Akron OH; Peter | | MPs A | ВС | C Names | Score |
| 8.72 | 7 | | Petruzzellis, Scarborough ON; Dallas Moore, Trotwood OH; Jeffrey Gargrave, Dayton OH | 82.00 | 2.95 1 | 1 | Ana Kovacevic - Miroslav Kovacevic, Woodbridge ON | 65.00% |
| 18.75 | 8 1 | | John Taylor - Peggy Ammon - David Dressman, Burlington KY; | 74.00 | 2.21 2 | 2 | Eric Soiu, Etna OH; Ronald Taylor, Columbus OH | 59.00% |
| | | | Cordell Coy, Lakeside Park KY; William Atteberry, Cincinnati OH | | | | Miss Piggy KO-1 - 4 Tables | |
| 6.98 | 9 | | Cliff Pleatman, Cincinnati OH; Stephen Vogel, West Chester OH; Michael Gladfelter - Mary Jane | 73.00 | MPs | Ran | k Names | |
| 12.31 10, | /11 2/3 | 1 | Gladfelter, Columbus OH Kathryn Garrity - Alex Stippler, Carmel IN; Mary Ann Kanervo - | 72.00 | 37.16 | 1 | Craig Kavin, Newbury Park CA; Jon Brissman, Indianapolis IN; John Grantham, Bentonville AR; Rebecca Rogers, Henderson NV | |
| 12.31 10, | /11 2/3 | | Doug Day, Indianapolis IN George Schmid Sr - Kenneth Woodman, Richmond IN; Don Byrkett - Paula Byrkett, Oxford OH | 72.00 | 26.01 | 2 | Jacob Freeman, Toronto ON; Isaac Stephani, Cincinnati OH; Ming Sheng Altos CA; Richard Chan, Markham Ol | |
| 7.91 | 4 | | Thomas Platt Jr, Burlington KY; Henry Jackson, Cincinnati OH; Larry Newman, Amberley OH; Dennis Schultz, Harrison OH | 71.00 | 7.43 | John Taylor, Burlington KY; Mike Ma - I 3 Fisk, Cincinnati OH; Stephen Moese, W Chester OH | | |
| 7.03 | 5 | 2 | Jim Steinke, Loveland OH; Linda Costura - Joann Behr - James Jacobson, Cincinnati OH | 70.00 | | | Reeta Brendamour, Cincinnati OH; P Campbell, Fairfield OH; Peggy Ammo David Dressman, Burlington KY | |
| 5.27 | 6/7 | 3 | Adrianne Freiberg - Richard Freiberg - Kwang Cha Hurley - Suzanne Sale, Cincinnati OH | 68.00 | | | Miss Piggy KO-2 - 4 Tables | |
| | | | Anne Frayne, Dayton OH; Robert | | MPs | Ran | k Names | |
| 5.03 | 6/7 | | Zangri, Centerville OH; David Whitesell, Yellow Springs OH; David Albrecht, Centerville TN | 68.00 | 16.09 | 1 | Charlie Wermine, Salisbury MD; Lau Campbell, Oakville ON; Sallie Reider Beachwood OH; William Grant, | • |
| 4.17 | 8 | 4 | Mercer Reynolds - Joel Bromley - Eileen Barrett, Cincinnati OH; James Dearwester, West Carrollton OH | 67.00 | 11.26 | 2 | Cleveland OH Bruce Ebanks - Annalisa Ebanks - Stu Ray - Connie Noel, Louisville KY | art |
| 3.12 | | 5 | Walter Huber, Maineville OH; David Francis, Lebanon OH; Mary Millard, Middletown OH; Doug Reams, Trenton OH | 62.00 | 3.22 | 3 | Joe Pike, Edgewood KY; Vernon Goe Villa Hills KY; Anton Habash, Oxford Dennis Schultz, Harrison OH Linda Benedix - Joseph Shierling - Ma | OH; |
| 2.51 | | 6/7 | Stephen Baldwin, Cold Spring KY; | 55.00 | 1.61 | 4 | Ann Kanervo, Indianapolis IN; Eric Lii Greenwood IN | • |

| | | | | | | 22.1 | Page |
|-----------------|---|-----------------|-------|----------|----------|--|--------|
| 16 54 3 | Bob Glasson - Joann Glasson, Pennington NJ | 119.12 | 2.08 | 7 4 | | Jennifer Coffman - Ellen Sutherland, Lexington KY | 53.29% |
| 22.05.2 | Sue Lan Ma, Akron OH Cordell Coy, Lakeside Park KY; Barbara Levinson, Cincinnati OH | 120.01 | 2.67 | 6 3 | I | Stephanie Jones, Terrace Park OH; Debra Chavez, Cincinnati OH | 53.50% |
| 79 Δ Ω Τ | Peter Petruzzellis, Scarborough ON; | Score 127.06 | 2.48 | 5 | (| Norah Clark - Nancy Sage, Cincinnati OH | 55.18% |
| MDc A D ' | Namos | Score | 3.56 | 4 2 | 1 | Steinke, Loveland OH | 57.24% |
| Flying | Pig Pairs - 5.0 Tables / Based of Tables | n 11 | 4.74 | 3 1 | | MI; David Mitchell, West Bloomfield MI Linda Costura, Cincinnati OH; Jim | 58.19% |
| 1.88 3 3 2 | Leonard Kanterman, Cincinnati OH; Alexis Dujan, Fort Worth TX | 55.56% | 5.58 | 2 | | Cincinnati OH Norm Kakarala, Bloomfield Hls | 58.32% |
| 2.39 2 2 | Barry Wauligman, Hamilton OH; Betty Torello, Blue Ash OH | 58.33% | 7.44 | | | Robert Bell, Hillsdale MI Mike Burns - William Cook, | 63.31% |
| 3.18 1 1 1 | Bhupen Joshi - Ketki Mody, Cincinnati OH | 60.42% | | | | Names Fred Prasser, Jonesville MI; | Score |
| MPs A B C | | Score | | 11116 | | Little Pigs G. Rush - 17.0 Tabl | |
| TI | hursday Morn Side - 4.0 Tables | | 3.08 | The | | R Blaine Mullins, Frankfort KY | 49.68% |
| 2.34 2 | Allan Reeves, Mason OH; Wayne Dunn, Lebanon OH | 50.47% | 3.92 | 5 | | Cincinnati OH Morgan Schreffler, Northfield VT; | 54.51% |
| 1.58 7 | Stephen Messinger, West Chester OH; Sandra Fielman, Mason OH | 53.03% | | 5 4 | | Stephen Vogel, West Chester OH Barbara Boswell - Peggy Barrett, | |
| 2.07 8 6 | Norm Kakarala, Bloomfield HIs MI; David Mitchell, West Bloomfield MI | 53.13% | 7.00 | 4 5 4 | | Grande, Mishawaka IN Cliff Pleatman, Cincinnati OH; | 54.92% |
| 1.86 7 | David Francis, Lebanon OH; Carl Wahsum III, Waynesville OH | 53.31% | 0.06 | 1 | | ON Joseph Shull, New Haven IN; Chris | 56.14% |
| 2.13 6 5 | Mercer Reynolds - Eileen Barrett, Cincinnati OH | 53.50% | 11.81 | 3 3 | 3 1 | Charlene Richardson, Mount Forest ON; Rick Jordan, London | 56.55% |
| 2.48 5 | Rohit Patel, Nicholasville KY; Linda Keller, Lexington KY | 54.45% | 15.75 | 2 2 | <u>)</u> | William Atteberry - A J Stephani, Cincinnati OH | 59.56% |
| 3.14 4 4 | Deborah Luongo, Kettering OH; Susan Sadlier, Dayton OH | 54.64% | 21.00 | 1 1 | L | Ana Kovacevic - Miroslav Kovacevic, Woodbridge ON | 62.54% |
| 4.19 3 3 | Brian Van Vliet - Cindy Van Vliet, Xenia OH | 55.97% | MPs | A E | 3 C | Names | Score |
| 5.58 2 2 1 | Jim Steinke, Loveland OH; Linda Costura, Cincinnati OH | 58.52% | Thre | e Li | ittle | e Pigs Open - 9.5 Tables / Bas 24 Tables | ed on |
| 7.44 1 1 | Amul Shukla - Bhupen Joshi, Cincinnati OH | 61.55% | 10.69 | h | | ry James, Upper Arlington OH; ni Bales, Pickerington OH | 107.98 |
| MPs 7 5 2 | Names | Score | 11.76 | 5 | Bac | chelder, Columbus OH | 110.93 |
| | il Gold Rush Pair - 17.0 Tables / on 16 Tables | | | | | inking, Maineville OH nnis Hesthaven, Louisville KY; Jim | 113.97 |

| 1.65 8 | Erin Oblinger, Cincinnati OH Murdock, Milford OH | ; Betty 53.28% | Si | de | Ser | ies - 14.50 Tables / Based | d on 6 Tabl |
|------------|---|--------------------|-------|-----|------|--|-------------|
| 1.58 9 5 | Shirley Carpenter, Westervi Beverley Wynne, Worthingt | 54 70% | MPs | ı | Rank | Names | Score |
| 2.18 | 2 Eric Soiu, Etna OH; Ronald T Columbus OH | aylor, 48.52% | 5.88 | | 1/2 | Bruce Tepper, Cincinnati OH | 117.25% |
| | Side Series C - 6.0 Table | es | 5.88 | | 1/2 | Earl Rivers, Cincinnati OH | 117.25% |
| | | | 4.52 | | 3/4 | Robert Bell, Hillsdale MI | 109.75% |
| MPs A B | C Names | Score | 4.52 | ; | 3/4 | Fred Prasser, Jonesville MI | 109.75% |
| 3.64 1 | Fred Prasser, Jonesville MI; Bell, Hillsdale MI | Robert 58.75% | | H(| ogw | vash Horizontal Swiss - 12 | 2 Tables |
| 2.73 2 | John Masters, Naples FL; Na Grote, Cincinnati OH | ncy 57.92% | MPs | Α | В | Names John Taylor, Burlington KY; | Score |
| 2.05 3 | Judy Lea Weber - Fred Webe Concord NC | er, 57.08% | 7.70 | 1 | | Bob Fisk - Kevin Henry, Cincinnati OH; Monica | 81.00 |
| 2.21 4 1 | Earl Rivers - Bruce Tepper, Cincinnati OH | 56.25% | | | | Ibarra, Covington KY Nalin Mehta - Bhupen Joshi | - |
| 1.66 2 | Jan Kiefhaber - Betsy Coith, Cincinnati OH | 55.42% | 5.78 | 2 | 1 | Amul Shukla, Cincinnati OH; Arun Gupta, West Chester OH | 75.00 |
| 1.45 3 | Linda Bracken - Rose Ann SaDayton OH | muels, 55.00% | | | | Susan Hermans, West Chester OH; Jeanne Weyers - | |
| | Side Series C - 5.0 Table | es | | 3 | 2 | Harriet Edwards, Cincinnati OH; Linda Woodham, | 69.00 |
| MPs A B C | C Names | Score | | | | Bradenton FL | |
| 2.84 1 1 1 | Cincinnati OH | 61.50% | 3.25 | 4 | | Jonathan Burns - Isaac Stephani - James Barrett, | 63.00 |
| 2.13 2 2 2 | Bruce Tepper - Earl Rivers, Cir OH | ncinnati 61.00% | | | | Cincinnati OH; Jacob Freeman, Toronto ON | |
| 1.75 3 | Dean Congbalay, Longboat Ke Dennis Kalberg, Milford OH | ey FL; 55.00% | _ | | | Miss Piggy KO-2 - 4 Table | es |
| 1.23 4 3 | Fred Weber - Judy Lea Weber Concord NC | 52.50% | MPs | R | ank | Names Charlie Wermine, Salisbury | |
| т | hursday Morn Side - 4.0 T | ables | 16.09 |) 1 | | MD; Laughlin Campbell, Oakville ON; Sallie Reider, | |
| MPs A B | C Names | Score | | | | Beachwood OH; William Grant, Cleveland OH | |
| 3.18 1 1 | Bhupen Joshi - Ketki Mody, Cincinnati OH | 60.42% | 11.26 | 5 2 | | Bruce Ebanks - Annalisa Ebanks - Stuart Ray - Connie | |
| 2.39 2 2 | • | 58.33% | | | | Noel, Louisville KY Joe Pike, Edgewood KY; | |
| L.88 3 3 | Torello, Blue Ash OH Leonard Kanterman, 2 Cincinnati OH; Alexis | 55.56% | 3.22 | 3 | | Vernon Goetz, Villa Hills KY; Anton Habash, Oxford OH; Dennis Schultz, Harrison OH | |
| 1.00 3 3 | Dujan, Fort Worth TX | 33.3076 | 1.61 | 4 | | Linda Benedix - Joseph Shierling - Mary Ann | |
| | | | | | | | 23 P a |

Kanervo, Indianapolis IN; Eric Linton, Greenwood IN

Hog Heaven Bracketed B-2 - 6 Tables

| MPs | Rank | Names | Score |
|------|------|--|-------|
| 5.18 | 1 | Arun Gupta, West Chester OH; Bhupen Joshi - Amul Shukla - Hardas Rathod, Cincinnati OH | 81.00 |
| 3.89 | 2 | Sterling Zeran - Bonnie Zeran, Lakefield ON; Pamela Schultz - M Paulina Anderson, Evansville IN | 51.00 |

"The approach and strategies are very similar in that you gather all the information you can and then keep adding to that base of information as things develop. You do whatever the probabilities indicated based on the knowledge that you have at that time, but you are always willing to modify your behavior or your approach as you get new information. In bridge, you behave in a way that gets the best from your partner. And in business, you behave in the way that gets the best from your managers and your employees."

Warren Buffett (in "Buffet on Bridge")

"It's a game of a million inferences. There are a lot of things to draw inferences from — cards played and not played. These inferences tell you something about the probabilities. It's got to be the best intellectual exercise out there. You're seeing through new situations every ten minutes. Bridge is about weighing gain/loss ratios. You're doing calculations all the time."

Warren Buffett (in Forbes, issue 2 June 1997)

Hog Heaven Open Swiss - 16 Tables / Based on 36 Tables

| MPs | Α | Χ | Υ | Names | Scor |
|-------|-----|---|---|---|------|
| 19.32 | 1 | | | Michael Gladfelter - Mary Jane Gladfelter, Columbus OH; Joann Glasson - Bob Glasson, Pennington NJ | 87.0 |
| 14.49 | 2 | | | Ming Sheng, Los Altos CA; Richard Chan, Markham ON; Yauheni Siutsau, Loveland OH; William Higgins, Cincinnati OH | 82.0 |
| 8.49 | 3/5 | | | Sue Lan Ma, Akron OH; Peter Petruzzellis, Scarborough ON; Jacob Freeman, Toronto ON; Jeffrey Gargrave, Dayton OH | 70.0 |
| 9.24 | 3/5 | 1 | 1 | Miroslav Kovacevic - Ana Kovacevic, Woodbridge ON; Laughlin Campbell, Oakville ON; Charlie Wermine, Salisbury MD | 70.0 |
| 8.49 | 3/5 | | | Toni Bales, Pickerington OH; Terry James, Upper Arlington OH; Joe Fisher - Amy Fisher, Cincinnati OH | 70.0 |
| 6.93 | | 2 | 2 | R Blaine Mullins, Frankfort KY; William Davis, Lexington KY; Tom Bishel - Larry Jones, Columbus OH | 65.0 |
| 5.20 | | 3 | | Timothy Martin, Fort Thomas KY; Gail Zimmer, Cincinnati OH; Peggy Ammon - David Dressman, Burlington KY | 60.0 |
| 3.90 | | 4 | | Stephen Vogel, West Chester OH; Isaac Stephani - A J Stephani - Cliff Pleatman, Cincinnati OH | 57.0 |
| | | | | | |

Hog Heaven Bracketed B-1 - 5 Tables

| MPs Ran | k Names | Score |
|----------|---|--------|
| 8.34 1 | Jane Duncan - Terry Brausch, West Chester OH; Sharon Kreitzer, Cincinnati OH; Stephen Creed, Fairfield OH; Barry Wauligman, Hamilton OH | 106.00 |
| 5.48 2/3 | Thomas Platt Jr, Burlington KY; Gregory Brinker, Crescent Spring KY; Dave Claar, Union KY; J Woeste, Cincinnati OH | 88.00 |
| 5.48 2/3 | Bruce Ebanks - Annalisa Ebanks - Connie Noel - Stuart Ray, Louisville KY | 88.00 |

Total masterpoints:

3829.72 earned by **341 players**

Total attendance: 496 tables.

1 107.60 Richard Chan, Markham ON

2 107.60 Ming Sheng, Northbrook IL

3 80.30 Joann Glasson, Pennington NJ

4 80.30 Bob Glasson, Pennington NJ

5 75.73 Sue Lan Ma, Kirtland Hills OH

6 75.73 Peter Petruzzellis, Scarborough ON

7 69.32 Terry James, Upper Arlington OH

8 63.19 Tom Bishel, Columbus OH

9 62.10 Isaac Stephani, Cincinnati OH

10 53.24 A J Stephani, Cincinnati OH

11 52.47 Jacob Freeman, Toronto ON 12 51.94 John Taylor, Burlington KY

13 50.14 Cheryl Schneider, Westerville OH

14 49.71 Toni Bales, Pickerington OH

15 48.13 Rebecca Rogers, Henderson NV

16 48.13 Jon Brissman, Indianapolis IN

17 48.13 John Grantham, Bentonville AR

18 48.13 Craig Kavin, Newbury Park CA

19 47.99 Barbara Levinson, Cincinnati OH

20 47.02 Stephen Vogel, Cincinnati OH

21 46.33 Jeffrey Gargrave, Dayton OH

22 44.93 Peggy Ammon, Burlington KY

23 39.34 Dallas Moore, Trotwood OH

24 38.18 Cordell Coy, Lakeside Park KY

25 37.53 Michael Gladfelter, Columbus OH

26 37.53 Mary Jane Gladfelter, Columbus OH

27 35.89 William Atteberry, Cincinnati OH

28 34.07 Bhupen Joshi, Cincinnati OH

29 33.94 R Blaine Mullins, Frankfort KY

30 33.19 Miroslav Kovacevic, Vaughn ON

31 33.19 Ana Kovacevic, Woodbridge ON

32 33.06 Cliff Pleatman, Cincinnati OH

33 31.70 Michael Heins, Champaign IL

34 31.70 Bharat Rao, Berwyn PA

35 31.48 Thomas Koralewski, Avon IN

36 31.48 Alex Khrakovsky, Columbus OH

37 29.87 David Dressman, Burlington KY

38 28.82 William Davis, Lexington KY

39 27.67 Laughlin Campbell, Oakville ON

40 27.67 Charlie Wermine, Salisbury MD

41 26.42 Gail Zimmer, Cincinnati OH

42 25.73 Siraj Haji, Columbus OH

43 25.58 Timothy Martin, Fort Thomas KY

44 23.73 Judy Ruehl, Batavia OH

45 23.45 Arun Gupta, West Chester OH

46 22.55 Scott Gates, Miamisburg OH

47 21.85 Yauheni Siutsau, Loveland OH

48 21.85 William Higgins, Cincinnati OH

49 21.59 Joe Fisher, Cincinnati OH

50 21.59 Amy Fisher, Cincinnati OH

51 20.90 Bruce Ebanks, Louisville KY

52 20.90 Annalisa Ebanks, Louisville KY

53 20.62 Jim Steinke, Loveland OH

54 20.53 Mike Ma, Cincinnati OH

55 19.82 Linda Costura, Cincinnati OH

56 19.63 Ryan Schultz, Dayton OH

57 19.50 Stuart Ray, Louisville KY

58 19.50 Connie Noel, Louisville KY

59 19.27 Barbara Boswell, Cincinnati OH

60 18.77 Nalin Mehta, Cincinnati OH

61 18.59 Rick Jordan, London ON

62 18.59 Charlene Richardson, Moorefield ON

63 18.40 Amul Shukla, Cincinnati OH

64 17.47 Adam Burton, Miamisburg OH

65 17.45 Dennis Schultz, Harrison OH

66 17.14 William Grant, Cleveland OH

67 17.14 Sallie Reider, Beachwood OH

68 16.41 John Meinking, Maineville OH

69 15.95 Bob Fisk, Cincinnati OH

70 15.55 Peggy Barrett, Cincinnati OH

71 15.53 Mary Ann Kanervo, Indianapolis

72 15.38 Diane Travis, Cincinnati OH

73 15.38 Arun Goyal, West Chester OH

74 14.75 Stephen Moese, West Chester OH

75 14.12 Robert Bell, Hillsdale MI 76 14.12 Fred Prasser, Jonesville MI

77 14.01 Jim Bachelder, Columbus OH

78 14.01 Dennis Hesthaven, Louisville KY

79 13.92 Kathryn Garrity, Carmel IN

80 13.91 Larry Klein, Cincinnati OH

81 13.39 Thomas Platt Jr, Burlington KY

82 13.22 Doug Day, Indianapolis IN

83 12.81 Alex Stippler, Carmel IN

84 12.69 Stephen Lonski, Englewood OH

85 12.49 Ambrish Bansal, West Chester OH

86 12.31 Paula Byrkett, Oxford OH

87 12.31 Kenneth Woodman, Boca Raton

88 12.31 George Schmid Sr, Richmond IN

89 12.31 Don Byrkett, Oxford OH

90 12.24 Anne Frayne, Dayton OH

91 12.10 Margaret Young, Cincinnati OH 92 11.87 Mark Ambrose, Louisville KY

93 11.87 Beth Dlutowski, Louisville KY

94 11.65 Robert Zangri, Centerville OH

95 11.54 Pam Campbell, Fairfield OH

96 10.78 David Whitesell, Yellow Springs ОН

97 10.72 Michael Hellmer, Indianapolis IN

98 10.72 Kendra Bridges, Chicago IL

99 10.37 Erin Oblinger, Cincinnati OH

100 10.37 Betty Murdock, Cincinnati OH 101 9.99 Tom Griswold, Centerville OH

102 9.99 Michael Thill, Dayton OH

103 9.99 Mary Horvath, Dayton OH

104 9.99 Cyril Horvath, Dayton OH

105 9.92 Henry Jackson, Cincinnati OH

106 9.88 Monica Ibarra, Covington KY

107 9.45 Wagner Van Vlack, Carmel IN

108 9.45 Darrow Neves, Indianapolis IN

109 9.38 Kevin Henry, Cincinnati OH 110 9.36 Joseph Shull, New Haven IN

111 9.36 Chris Grande, Mishawaka IN

112 9.20 Jane Duncan, West Chester OH

170 5.19 Judy Barron, Cincinnati OH 113 9.08 Stephen Messinger, West Chester ОН 171 5.18 Hardas Rathod, Cincinnati OH 114 9.08 Sandra Fielman, Loveland OH 172 5.17 Leonard Kanterman, Cincinnati 115 8.58 Mike Burns, Cincinnati OH OH 116 8.54 Joe Pike, Edgewood KY 173 5.12 Morgan Schreffler, Wichita KS 117 8.41 Larry Newman, Blue Ash OH 174 5.05 Jonathan Burns, Cincinnati OH 118 8.36 Mercer Reynolds, Cincinnati OH 175 5.03 David Albrecht, Centerville TN 119 8.34 Terry Brausch, West Chester OH 176 4.89 Betty Torello, Blue Ash OH 120 8.34 Sharon Kreitzer, Cincinnati OH 177 4.83 Wayne Dunn, Lebanon OH 121 8.02 Robert Lail, Beckett Ridge OH 178 4.83 Allan Reeves, Mason OH 122 7.76 Cindy Van Vliet, Xenia OH 179 4.52 Reeta Brendamour, Cincinnati OH 123 7.76 Brian Van Vliet, Xenia OH 180 4.33 Susan Hermans, West Chester OH 124 7.74 John Williams, Cincinnati OH 181 4.33 Linda Woodham, Loveland OH 125 7.67 Norm Kakarala, Bloomfield Hls MI 182 4.33 Jeanne Weyers, Cincinnati OH 126 7.67 David Mitchell, Bloomfield Hls MI 183 4.33 Harriet Edwards, Cincinnati OH 127 7.64 Eileen Barrett, Cincinnati OH 184 4.30 Pamela Schultz, Evansville IN 128 7.57 Stephanie Jones, Terrace Park OH 185 4.30 M Paulina Anderson, Evansville IN 129 7.57 Debra Chavez, Cincinnati OH 186 4.17 Stephen Creed, Fairfield OH 130 7.50 Skip Yassenoff, Columbus OH 187 4.17 Joel Bromley, Cincinnati OH 131 7.45 Peter Rice, Loveland OH 188 4.17 James Dearwester, West 132 7.45 Judy Rice, Loveland OH Carrollton OH 133 7.35 Bruce Tepper, Cincinnati OH 189 3.96 Bob Davis, Riverlea OH 134 7.23 Joanne Oppelt, Cincinnati OH 190 3.72 Anton Habash, Oxford OH 135 7.23 Bob Stitt, Dayton OH 191 3.52 Mary Mulford-Jacobs, Cincinnati 136 7.03 Joann Behr, Cincinnati OH OH 192 3.49 Melissa Hellmann, Cincinnati OH 137 7.03 James Jacobson, Cincinnati OH 138 7.01 Adrianne Freiberg, Cincinnati OH 193 3.49 Gary Herrington, Sharonville OH 139 6.99 Tim Oppelt, Cincinnati OH 194 3.47 Stephanie Gilchrist, Knoxville TN 195 3.47 James Gilchrist, Knoxville TN 140 6.93 Larry Jones, Columbus OH 141 6.67 Debbie Marhefka, Upper 196 3.42 Jan Kiefhaber, Cincinnati OH Arlington OH 197 3.42 Betsy Coith, Cincinnati OH 142 6.65 Dave Claar, Union KY 198 3.36 Amy Gerowitz, Cincinnati OH 143 6.61 Suzanne Sale, Cincinnati OH 199 3.35 Richard Boyer, Centerburg OH 144 6.56 Barry Wauligman, Hamilton OH 200 3.35 Al Holtsberry, Groveport OH 145 6.32 Ronald Taylor, Columbus OH 201 3.30 Mary Allen, Peoria IL 146 6.32 Eric Soiu, Etna OH 202 3.30 Kathleen Miller, Findlay OH 203 3.30 James Miller, Findlay OH 147 6.20 Sterling Zeran, Lakefield ON 148 6.20 Bonnie Zeran, Lakefield ON 204 3.30 Bill Bulfer, East Peoria IL 149 6.01 Sherry Allison, Columbus OH 205 3.28 Judy Lea Weber, Concord NC 150 6.01 Rick Ramey, Columbus OH 206 3.28 Fred Weber, Concord NC 151 5.92 Phyllis Mendoza, Cincinnati OH 207 3.22 Vernon Goetz, Villa Hills KY 152 5.88 Earl Rivers, Cincinnati OH 208 3.20 Linda Bracken, Dayton OH 153 5.86 Charles Middleton, Dayton OH 209 3.18 Ketki Mody, Cincinnati OH 154 5.82 Michael Purcell, Loveland OH 210 3.15 Linda Frantz, Louisville KY 155 5.81 James Barrett, Cincinnati OH 211 3.15 David Frantz, Louisville KY 156 5.73 Stefanie Stitt, Dayton OH 212 3.14 Susan Sadlier, Dayton OH 157 5.73 James Rader, Fairborn OH 213 3.14 Deborah Luongo, Kettering OH 158 5.67 Richard Freiberg, Cincinnati OH 214 3.12 Walter Huber, Maineville OH 159 5.62 Sue Gross, Columbus OH 215 3.12 Mary Millard, Middletown OH 216 3.12 Doug Reams, Trenton OH 160 5.62 Nancy Donaldson, Columbus OH 161 5.62 John Matuszkiewicz, Logan OH 217 3.08 Janet Thurnau, Cincinnati OH 162 5.62 John David Adkins, Lucasville OH 218 3.05 John Altman, Cincinnati OH 163 5.58 William Cook, Cincinnati OH 219 2.95 Terry Barrett, Cincinnati OH 164 5.48 J Woeste, Cincinnati OH 220 2.93 Jennifer Coffman, Lexington KY 165 5.48 Gregory Brinker, Crescent Spring 221 2.93 Ellen Sutherland, Lexington KY ΚY 222 2.84 Janet Willenborg, Cincinnati OH 166 5.36 David Francis, Lebanon OH 223 2.81 Kathrin Fellows, Powell OH 167 5.27 Kwang Cha Hurley, Cincinnati OH 224 2.80 G. Alan Coupland, Naples FL 168 5.21 David Wolfgang, Bowling Green 225 2.80 Christy Coupland, Naples FL 226 2.74 Carl Wahsum III, Waynesville OH 169 5.21 Allen Rudd, Madisonville KY 227 2.73 Nancy Grote, Cincinnati OH

228 2.73 John Masters, Naples FL 229 2.58 Rex Levering, Morral OH 230 2.58 Janet Levering, Morral OH 231 2.51 Stephen Baldwin, Cold Spring KY 232 2.51 Rex Miller, Massillon OH 233 2.51 Rex Miller, Columbus OH 234 2.51 James Eger, Cleves OH 235 2.51 Charles Driscoll, Westerville OH 236 2.50 Joanne Earls, Cincinnati OH 237 2.50 Ellen Hume, Lexington KY 238 2.50 Elizabeth Johnson, Georgetown ΚY 239 2.48 Rohit Patel, Nicholasville KY 240 2.48 Norah Clark, Naples FL 241 2.48 Nancy Sage, Fort Myers FL 242 2.48 Linda Keller, Lexington KY 243 2.47 Kay Mulford, Cincinnati OH 244 2.40 Lori Moore, Bloomington IL 245 2.40 Ann Schuyler, Bloomington IL 246 2.31 Frances Hamilton, Cincinnati OH 247 2.25 Vickie Sebastian, Beavercreek OH 248 2.25 Veida Marie Wasserman, Cincinnati OH 249 2.25 Sudheer Pimputkar, Galena OH 250 2.23 Carolyn Murray, Cincinnati OH 251 2.16 Herb Schapera, Cincinnati OH 252 2.12 Jo Ann Beckmann, Hilton Head SC 253 2.11 Diane Russell, Columbus OH 254 2.04 Barbara Bitticker, Miamisburg OH 255 2.02 Philip Hinkle, Columbus OH 256 2.02 Arianne Hinkle, Columbus OH 257 2.00 Connie Wiest, Centerville OH 258 1.99 Anita Brand, Dayton OH 259 1.90 Judith Lucas, Cincinnati OH 260 1.88 Alexis Dujan, Fort Worth TX 261 1.79 Cynthia Musser, Winnebago IL 262 1.75 Ronald Labelle, Englewood OH 263 1.75 Dennis Kalberg, Milford OH 264 1.75 Dean Congbalay, Longboat Key FL 265 1.72 Patt Olexsey, Cincinnati OH 266 1.68 Joyce Dennis, Fairborn OH 267 1.68 Georgia Banziger, Dayton OH 268 1.63 Pattie Jamison, Cincinnati OH 269 1.62 Marc Manly, Cincinnati OH 270 1.62 Jonathan Hoak, N Palm Beach FL 271 1.61 Linda Benedix, Indianapolis IN 272 1.61 Joseph Shierling, Indianapolis IN 273 1.61 Eric Linton, Greenwood IN 274 1.58 Shirley Carpenter, Westerville OH 275 1.58 Beverley Wynne, Worthington OH 276 1.53 Deborah Walter, Columbus OH 277 1.50 Wayne O'Connor, Centerville OH 278 1.50 Steven Forsythe, Centerville OH 279 1.50 Steven Boehmer, Beavercreek OH 280 1.50 Sandra Forsythe, Centerville OH 281 1.50 Russell Shoup, Dayton OH 282 1.50 Paul Pschesang, Cincinnati OH 283 1.50 Marilyn O'Connor, Centerville OH 284 1.50 Janet Boehmer, Beavercreek OH 285 1.50 Gary Hatten, Miamisburg OH

286 1.49 Sheila Drennen, Springfield OH

287 1.49 Nancy Mohan, Dayton OH 288 1.47 Lewis Temples, Loveland OH 289 1.47 Cecilia Kloecker, Cincinnati OH 290 1.46 Judy Crotty Hall, Cincinnati OH 291 1.46 Carla Runda, Maineville OH 292 1.45 Sherry Seress, Dublin OH 293 1.45 Rose Ann Samuels, Dayton OH 294 1.35 Woody Woodworth, Fishers IN 295 1.35 Carol Ann Lombardo, Indianapolis IN 296 1.26 Kevin Chang, Cincinnati OH 297 1.13 Lee Monnin, Centerville OH 298 1.13 Edward Schlaack, Dayton OH 299 1.00 Terry Raulin, West Chester OH 300 1.00 Melanie Myers, Columbus OH 301 1.00 Marcia Fisch, Indianapolis IN 302 1.00 Lalitha Yalamanchili, Cincinnati ОН 303 1.00 Jan Hall, Worthington OH 304 1.00 Iris Libby, Cincinnati OH 305 1.00 Gary Busch, Cincinnati OH 306 1.00 Diane Roberts, Indianapolis IN 307 1.00 Carl Willig, Fairfield OH 308 1.00 Bill Easter Jr, Westminster CO 309 1.00 Barbara Easter, Westminster CO 310 0.98 Robert Jiobu, Columbus OH 311 0.98 Patricia Jones, Pickerington OH 312 0.96 Daniel Ulrich, Greenville OH 313 0.84 W Mike Glatt, Walton KY 314 0.84 John Peake, Louisville KY 315 0.84 Garry Dye, Louisville KY 316 0.81 Terry Ruf, Cincinnati OH 317 0.81 Larry Cohen, Indianapolis IN 318 0.81 Jeffrey Running, Zionsville IN 319 0.81 Ann Rinaldi, Cincinnati OH 320 0.75 Sara Geier, Loveland OH 321 0.74 Michael Wheeler, Amelia OH 322 0.74 Bret Earl, Hobbs NM 323 0.72 Karen Meyer, Naples FL 324 0.69 Marcia Roesch, Maineville OH 325 0.69 Kathleen Shepard, Cincinnati OH 326 0.60 Susan Bullard, Lexington KY 327 0.60 H Gordon, Lexington KY 328 0.51 Todd Barker, Cincinnati OH 329 0.51 Michelle Barker, Cincinnati OH 330 0.50 Terry Shotwell, West Chester OH 331 0.50 Reams Perkins, Harrodsburg KY 332 0.50 Penny Phipps, Akron OH 333 0.50 Kevin Phipps, Akron OH 334 0.50 James Merkel, Lexington KY 335 0.42 Joy Singerman, Cincinnati OH 336 0.41 Merrie Williams, Findlay OH 337 0.41 Johanne Ardire, Findlay OH 338 0.41 Daniel Stone, Sheridan IN 339 0.38 Sara Helfrich, Nashville TN 340 0.38 Mickey Wilson, Nashville TN 341 0.21 Herb Behr, Cincinnati OH

Save the Dates:









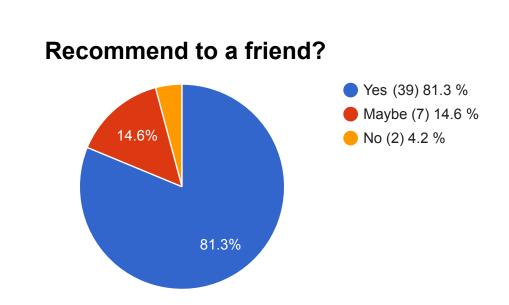
For more details, go to the Unit 124 Website at: http://www.cincybridge.com

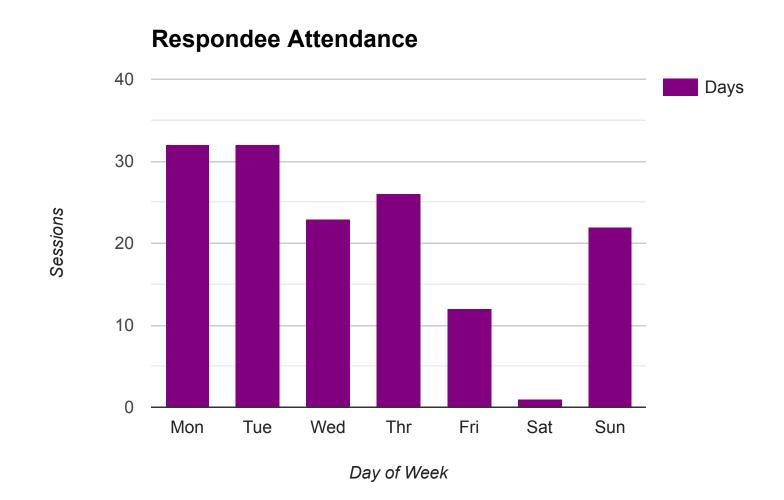


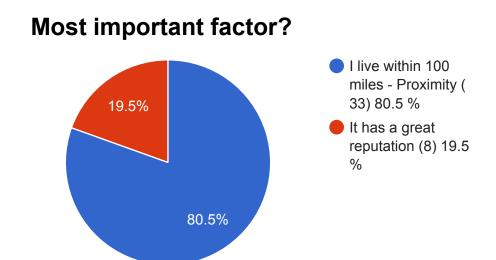
Survey Results

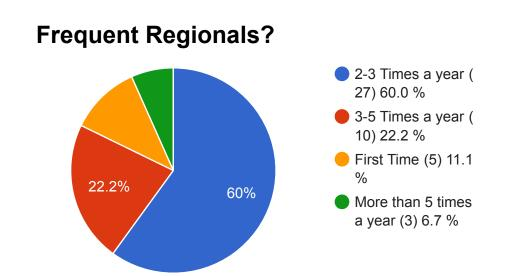
D11 - Cincinnati Flying Pig '22 (Cincinnati) Regional

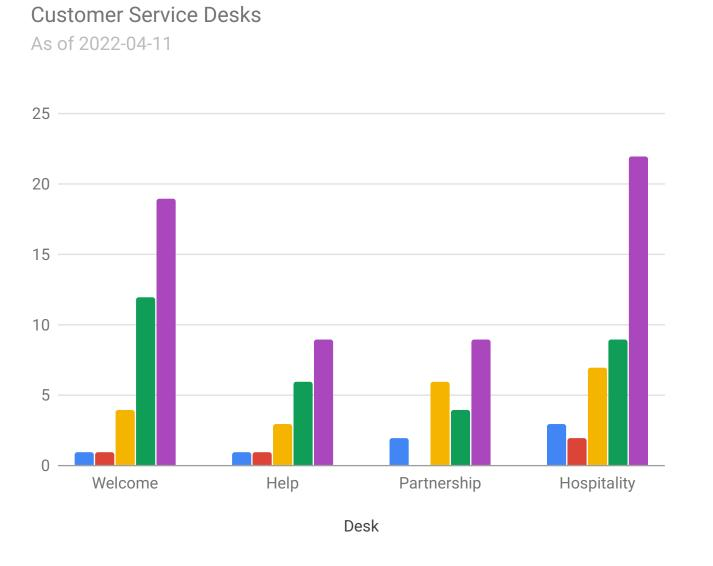
(48 out of 329 Responses - 14.59%)

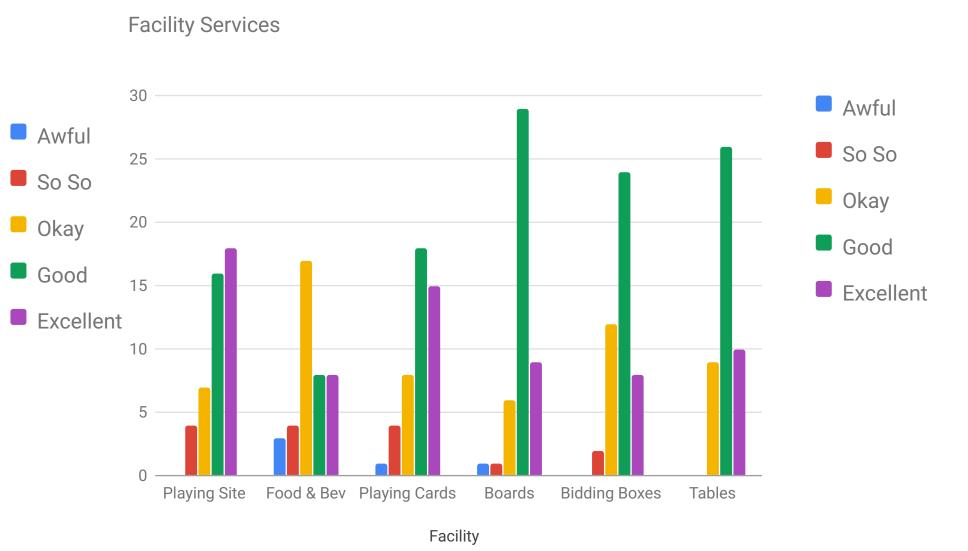


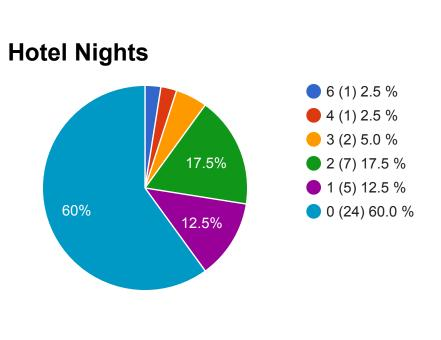


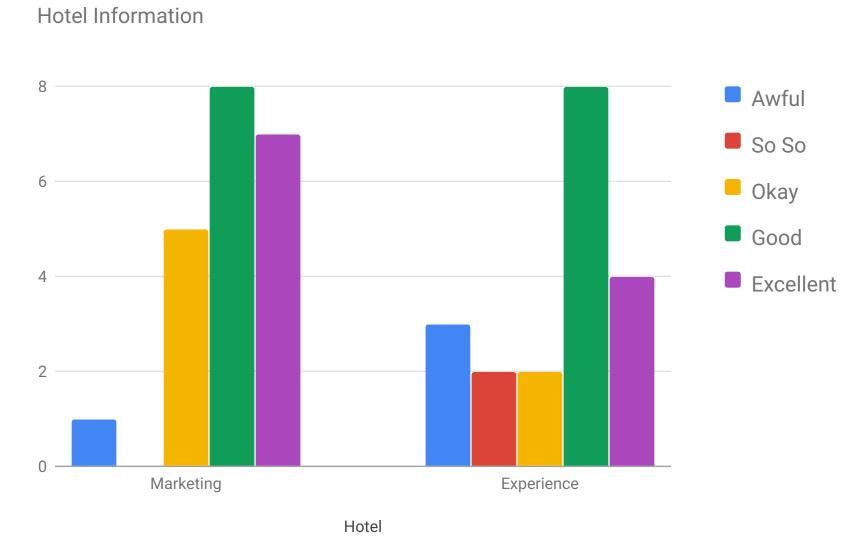






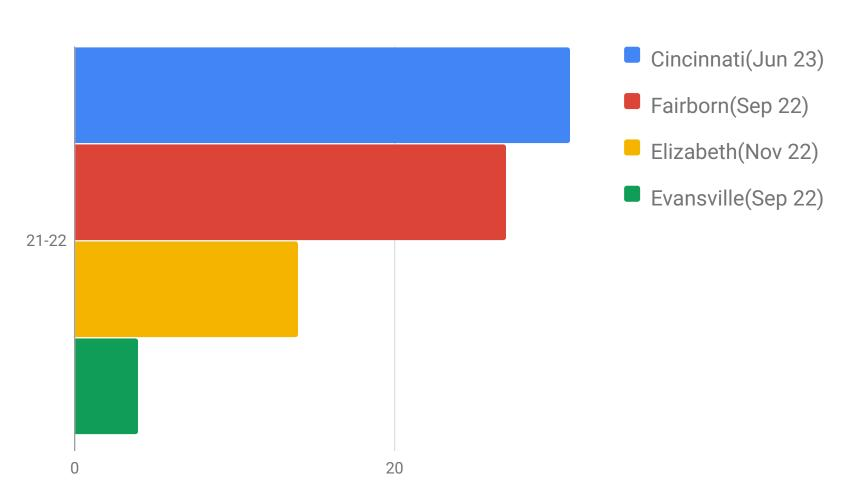








Subtitle



Rating Summaries:

Grade Votes Overall Recommendation B-48 Game Directors 48 **A**-Game Customer Service A-48 Daily Bulletin 48 Facility Services В 48 Customer Service Desks B 48 Hotel 48

ら2. VAYS TO SAKE YOUR CHÉID NAKE YOUR CHÉID SIVARTER!

The ACBL Educational Foundation, creators of **BridgeWhiz**[™], invite your kids to join a free, online beginning Bridge program that teaches young people, grades 4 through 12, the excitement of contract bridge.

- Bridge is a "mindsport" the more it's played, the more it develops the mind.
- Bridge is a proven gateway to better concentration, focus, and reasoning, all scholastic benefits while your child is having fun playing with, and competing against, other kids.
- Bridge is an ice-breaker the BridgeWhiz program has graduates from the US, Canada, UK, Europe, Africa and Asia, all of whom "speak bridge."
- BridgeWhiz uses certified and background-verified bridge teachers. Students play in a secure area.

Playing bridge improved nearly everything for me, whether it's my brain, my mind, or my swiftness of eyeing the cards.

- Dora J., 5th Grade

Hurry! Classes begin October 17, 2022.

Register your children today at BridgeWhiz.org.





The American Contract Bridge League Educational Foundation (ACBLEF) is a nonprofit organization established in 2017.











Flying Buckeye Regional – September 7 thru 11, 2022

Hope Hotel & Conference Center, 937-879-2696 108230 Chidlaw Rd. Fairborn (Dayton), Oh 45433

| | 10:00 am | 2:30 pm | 7:00 pm | | | | |
|------|--|--|---------------------------|--|--|--|--|
| Wed | John H Glenn – Gold Rush & Op | en Pairs – 2 sessions | Open Pairs | | | | |
| 9-7 | Orville Wright KO – rnd 1 | Orville Wright KO – rnd 2 | 1 sess, side series B* | | | | |
| | *Open Pairs AM side series A – 1 sess | *Open Pairs Aft side series A – 1 sess | Series B | | | | |
| Thur | r Judith Resnick - Gold Rush & Open Swiss Teams – 2 sessions | | | | | | |
| 9-8 | Orville Wright KO – rnd 3 | Orville Wright KO – rnd 4 | 1 sess, side series B* | | | | |
| | | *299er Pairs – single session | Series B | | | | |
| | *Open Pairs AM side series A – 1 sess | *Open Pairs Aft side series A – 1 sess | | | | | |
| Fri | Jim Lovell - Gold Rush & Open P | airs –2 sessions | Open Pairs | | | | |
| 9-9 | Wilbur Wright Fri-Sat KO – rnd 1 | Wilbur Wright Fri-Sat KO – rnd 2 | 1 sess, side series B* | | | | |
| | *Open Pairs AM side series C – 1 sess | *Open Pairs Aft side series C – 1 sess | Series B | | | | |
| Sat | Donn Eisele - Gold Rush & Open | Pairs – 2 sessions | Open Pairs | | | | |
| 9-10 | Wilbur Wright Fri-Sat KO – rnd 3 | Wilbur Wright Fri-Sat KO – rnd 4 | 1 sess, side series B* | | | | |
| | *Open Pairs AM side series C – 1 sess | *Open Pairs Aft side series C – 1 sess | Series B | | | | |
| Sun | Neil Armstrong - Stratiflighted | (playthrough) | | | | | |
| 9-11 | Swiss Teams | | | | | | |

| Stratifications by average mp | KO teams may be handicapped | | | |
|---|--|--|--|--|
| Open pairs & side games | unlimited /up to 2500/0 -1500 | | | |
| Gold Rush Pairs & Gold Rush Swiss Teams | 750/-300/-100 (no one player over 750) | | | |
| Non-Life Masters 299ers | 300/150/50 | | | |
| Stratiflighted Swiss Teams - | A/X/Y - unlimited /3500/2000 - B/C/D 1500/750/300 | | | |
| | (no one player over 1500) | | | |
| Knockouts in blue | 299er Event in Green | | | |
| Swiss in red | *Schedule may change based on attendance | | | |
| Presented by Miami Valley and | Tournament co-Chairs – | | | |
| Central Ohio Bridge Associations | Cheryl Schneider 614-804-4815 jac2nt@aol.com | | | |
| | Georgia Banziger 937-689-4885 gbanzi@sbcglobal.net | | | |
| Coffee, ice, water available in playing room. | \$15 per person per session -\$4 surcharge Unpaid ACBL Members | | | |
| We are a perfume/cologne free | All players must be at least temporary ACBL members. | | | |
| tournament. Partnerships below | ACBL Members 0-5 mp play free! | | | |
| Marilyn O'Connor, 937-885-4395, | Must have Covid Vaccine records. | | | |
| wandmoconnorpb@yahoo.com | Hope Hotel Rooms - \$114 +taxes. | | | |
| Bob Jiobu, 614-486-5050, jiobu.1@osu.edu | • | | | |
| KOs are Min-Soloway style. Bracketed. | Ask for "Flying Buckeye Regional Bridge | | | |
| Rounds 1 & 2 run as Swiss, or Round Robin. | Tournament 2022 room block". Reserve by Aug 16 th | | | |








Evansville Indiana, Regional

Split with Dayton, Ohio September 6-11, 2022



Location:

Old National Events Plaza 715 Locust Street Evansville IN 47708

Tournament Co-Chairs:

Billie K. Brown (812) 457-7268 Neal Franklin (812) 425-0600



Fees: \$15 per person/per session. Sunday Swiss \$180 for 4-person team. Fifth Person: add \$15 for lunch. We will follow ACBL protocols for Covid current September 2022.

| TIME CST | 9:00 AM | 1:30 PM | 7:00 PM | | | |
|----------------------|---|---|---|--|--|--|
| Tuesday Sept. 6 | Games in Red pay Gold Points. AM & PM games pay Gold if more than one session is played. | Gold Rush Pairs (1 of 2) Open Pairs (1 of 2) | Gold Rush Pairs (2 of 2) Open Pairs (2 of 2) | | | |
| Wednesday Sept. 7 | Gold Rush Pairs (1 of 2) Open Pairs (1 of 2) KO #1 (1 of 4) AM Side Game | Gold Rush Pairs (2 of 2) Open Pairs (2 of 2) KO #1 (2 of 4) 1 Session Swiss PM Side Game | Open Pairs | | | |
| Thursday Sept. 8 | Gold Rush Pairs (1 of 2) Open Swiss Teams (1 of 2) KO #1 (3 of 4) AM Side Game | Gold Rush Pairs (2 of 2) Open Swiss Teams (2 of 2) KO #1 (4 of 4) PM Side Game | Open Pairs | | | |
| Friday Sept. 9 | Gold Rush Pairs (1 of 2) Open Pairs (1 of 2) Compact KO (1 of 2) AM Side Game | Gold Rush Pairs (2 of 2) Open Pairs (2 of 2) Compact KO (2 of 2) 1 Session Swiss PM Side Game | Open Pairs | | | |
| Saturday Sept. 10 | Gold Rush Pairs (1 of 2) Open Pairs (1 of 2) AM Side Game | Gold Rush Pairs (2 of 2) Open Pairs (2 of 2) PM Side Game | Open Pairs | | | |
| Sunday Sept. 11 | Strati-Flighted Swiss Teams | Playthrough | Box Lunch Provided | | | |
| Strats: | Open pairs & side games 0-750 Gold Rush Pairs & Swiss Teams Non-Life Masters Strati-Flighted Swiss Teams Sunday | 0-1500/-2500/-unlimited 0-100/-300/-750 0-100/-200/-500 lay B/C/D-0-300/-750/-1500, A/X 0-2000/-3500/unlimited | | | | |
| Partner- ships: | Jane Staton (812) 480-5289 (mymomJane@aol.com) Stephen Brouillette (940) 230-5606 (sjb.2305606@gmail.com) | | | | | |
| Host Hotel | DoubleTree by Hilton is connected via skywalk to the Old National Event Center. Discounted Room Rate: \$142 plus tax, Includes Free Hotel Parking. For Reservations: Call (844) 951-3505. Discounted rate applies through August 12, 2022. | | | | | |

CINCINNATI SPOOTHCULAR SECTIONAL

Oct. 27-29, 2022

Cincinnati Bridge Center

2860 Cooper Road, Cinti OH 45241 513-563-2218 Extra Parking Behind

9910 Reading Road



Thursday-Saturday Schedule!

THURSDAY, OCT. 27

Zombie Apocalypse Open Pairs...10:00AM and 2:30PM*
Zombie Apocalypse NLM Pairs...10:00AM and 2:30PM*
Eight is Eerily Enough Swiss**................7:00PM

FRIDAY, OCT. 28

Witches' Brew Open Pairs 10:00AM and 2:30PM Witches' Brew NLM Pairs 10:00AM and 2:30PM

SATURDAY, OCT. 29

Spooktacular Open Pairs. 10:00AM and 2:30PM* **Spooktacular NLM Pairs** 10:00AM and 2:30PM*

*Grass Roots Game - 40% More Points! No Extra Fee!

- ** Team Members Cannot Total More than 8 Points:
- 1 0-399 MP
- 2 400-1499 MP
- 3 1500 + MP

Entry Fees - \$12/person

Tournament Chair

John Williams 513-931-6127 williajp@miamioh.edu

Partnership Chair

John Williams 513-931-6127 williajp@miamioh.edu

Stratifications

0-750/750-2500/2500+ All Events Use Average MPs





GAME SCHEDULE

2022 Louisville – Lexington Regional

Pair Games in Black

SWISS Teams in RED

| | 10:00 AM | 2:30 PM | 7:30 PM |
|--------------------|--|--|--|
| Monday NOV 7 | | Alysheba BracketeSir Barton C | |
| Tuesday NOV 8 | Triple Crown Gold Rush Pairs (2 Sessions) Triple Crown Open Pairs (2 Sessions) American Pharaoh Bracketed Swiss Teams (2 Sessions) | | |
| | | • 99'er Pairs * | |
| Wednesday NOV 9 | War Admiral Gold Rush Pairs (2 Sessions) War Admiral Open Pairs (2 Sessions) Barbaro Bracketed Swiss Teams (2 Sessions) | | |
| | | • 99er Pairs * | |
| Thursday NOV 10 | Pat London Gold Rush Swiss Teams (2 Sessions) Pat London Open Swiss Teams (2 Sessions) | | • "Eight is Enough" WIN GOLD Horizontal Swiss (Round 1) |
| Friday NOV 11 | Secretariat Gold Rush Pairs (2 Sessions) Secretariat Open Pairs (2 Sessions) Citation Bracketed Swiss Teams (2 Sessions) | | • "Eight is Enough" WIN GOLD Horizontal Swiss (Round 2) |
| | | • 99er Pairs * | |
| Saturday NOV 12 | Seattle Slew Gold Rush Pairs (2 Sessions) Seattle Slew Open Pairs (2 Sessions) Smarty Jones Bracketed Swiss Teams (2 Sessions) | | |
| | | • 99er Pairs * | |
| Sunday NOV 13 | Churchill Downs Gold Rush Swiss: 0-100/100-300/300-750 (2 Session Playthrough) Churchill Downs Open Swiss: 0-1,500/1,500-5,000/5,000+ (2 Session Playthrough) | | Be Sure to Vote By Absentee Ballot Before Coming! |

SINGLE SESSION PAIRS WILL BE ACCOMMODATED *99'er PAIRS AS ATTENDANCE WARRANTS







Sixteenth Annual

LOUISVILLE - LEXINGTON

REGIONAL

November 7 - 13, 2022

At CAESARS SOUTHERN INDIANA

11999 Casino Center Drive Elizabeth IN 47117

(Across the River from Louisville KY) Smoke Free Except in the Casino

For reservations go to:

https://tinyurl.com/2p8cva54

or call: 1-866-766-2671 Specify Group Code S11LLB1

\$92 Double: Sunday – Thursday

\$112 Friday/Saturday

Resort Fee Included & Processing Fee Waived

FREE PARKING

Deadline for Bridge Rate October 29, 2022

FEATURING

- **Round-Robin Bracketed Swiss Teams**
- **Gold Rush Pairs**
- **Gold Rush Swiss Teams**
- 99'er Pairs
- **Open Pairs**

(SEE FLYER on BACK SIDE)

NEW TEAM GAMES START DAILY PLUS GOLD RUSH EVENTS TUE - SUN

Pair games every session Door Prizes and Hospitality

Ouestions?

Louisville: Hannah Davis 502-767-5589 or Lexington: Sondra Holt 859-312-7785

Partnerships?

Louisville: Verna Goldberg 502-459-3848 or Lexington: Terrell Holt 859-351-2023

- Major credit cards accepted for entry fees
- Newly renovated venue & new Casino on land - \$90 million upgrade
- New food venues immediately adjacent to playing area – from Mexican and Asian cuisine to burgers, chicken tenders, pizza & home-style dishes
- Hospitality

Eight is Enough Swiss!

Thur-Fri Evening - WIN GOLD

- ♥ Players are assigned a point value based on MP
- ♥ A team may not have more than 8 points of players 1 point: < 400 Masterpoints 2 Points: = 400 - 1500 Masterpoints 3 Points: > 1500 Masterpoints
- ♥ 5 or 6 player teams are permitted, but no team may field a team with more than 8 points in any round

Stratifications

(w/o Gold Rush) 0-750/750-2000/2000+

Open Pairs & Side Games Gold Rush Pairs & Swiss 0-100/100-300/300-750

> • Open Pairs & Swiss (with Gold Rush) 0-1500/1500-3000/3000+

All players in events with upper MP limit must be under limit All events stratified by average MPs NLM games stratified

V3 - 05-24-22